LEA Name: Coatesville Area SD

Address : 3030 CG Zinn Rd

Thorndale, PA 19372

AUN Number: 124151902 County: Chester

LEA Type: SD

Accuracy Certification Statement Annual Financial Report

For Fiscal Year Ending

6/30/2016

Pennsylvania Department of Education

Office of Comptroller Operations

PDE-2056: Intermediate Unit

PDE-2057: School District, AVTS/CTC, Charter School, and Special Program Jointure

CERTIFICATION: By signing this page I agree that the electronic data submitted is a complete and accurate statement of the financial operations and status of the local education agency for the fiscal year. It has been prepared in accordance with generally accepted accounting principles and established Commonwealth of PA reporting guidelines.

Chief School Administrator Signature

Date

Board Secretary Signature

Date

Ronald Kabonick

Contact Person

kabonickr@casdschools.org Contact Person E-mail Address

Contact Person Fax Number

Contact Person Telephone Number

Ext:

(610)466-2403

THIS IS THEN THE OPPRET TO THE BEST OF MY KNOWLEDGE. CO

Printed 2/6/2017 10:42:47 AM

Audit Certification

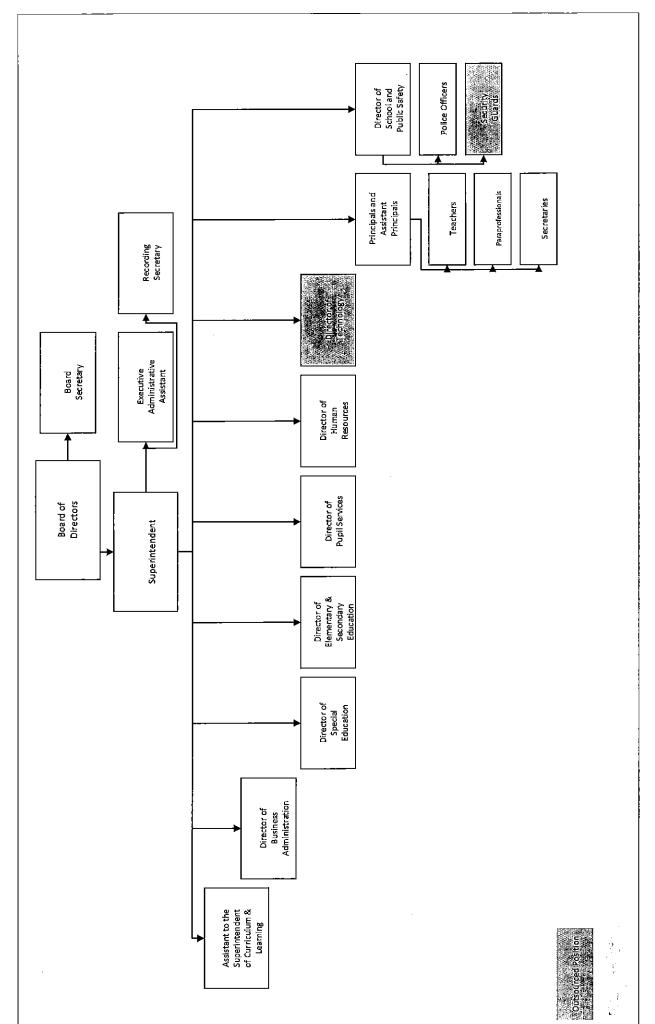
Annual Financial Report:

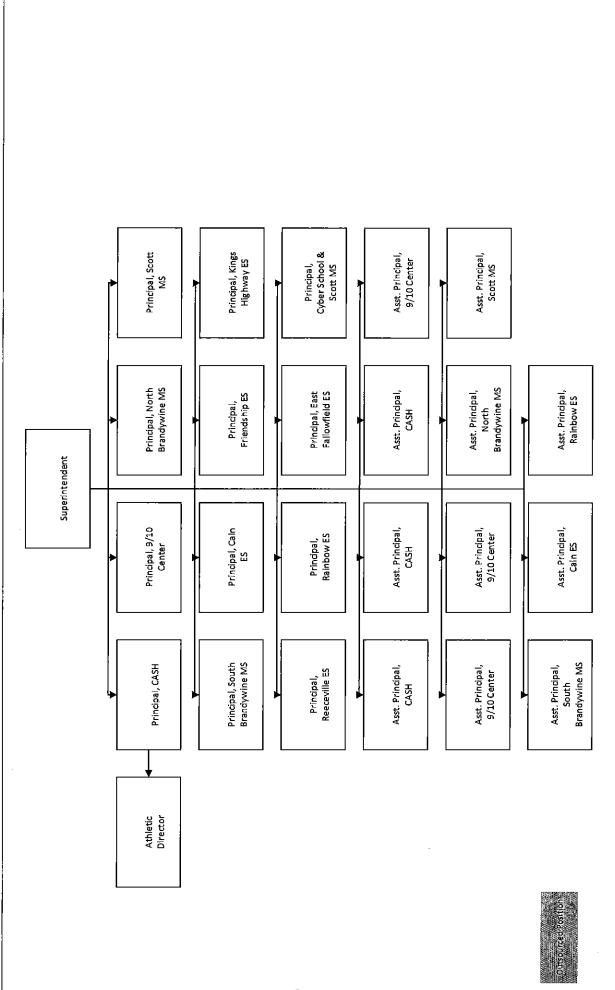
For Fiscal Year Ending 6/30/2016

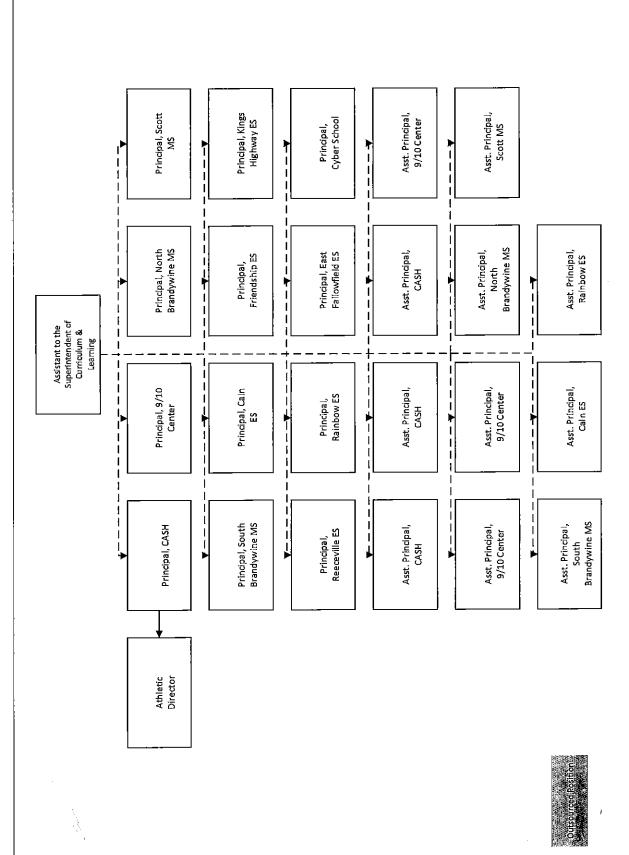
(Pursuant to PA School Code Section 218(b))

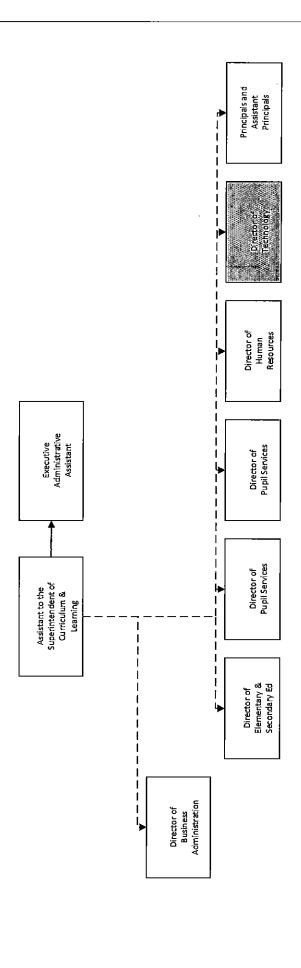
LEA Name: Coatesville Area SD

AUN Number: 124151902 County: Chester	Audit Certification Due: 12/31/2016	
This certification is applicable to:		
図 Orig. Annual Financial Report submitted to Comptroller Operations: <u>///少/ಎನ್/</u>		
☐ Annual Financial Report revisions submitted on:		
Auditing Firm: MAILIC LLE LO BOX L80	Auditor Contact Name: Jeff MM ~ 12 Auditor Phone: 6/6-935-1426	
	Auditor E-mail: Ima wee maillie. com	~
CERTIFICATION: By signing this page I agree that the financial statements of the school have been properly audited as noted above pursuant to Article XXIV, and in the auditor's professional opinion, the Annual Financial Report (PDE-2057) submitted on the date referenced is materially consistent with the audited financial statements.	of the school have been properly audited as noted above pursuant to Article PDE-2057) submitted on the date referenced is materially consistent with the	W
Chief School Administrator	Board Secretary	
Signature Date 02/06/2-017	Signature Date	
Ronald Kabonick	(610)466-2403 Ext :	
Contact Person	Contact Person Telephone Number	
kabonickr@casdschools.org		
Contact Person E-mail Address	Contact Person Fax Number	

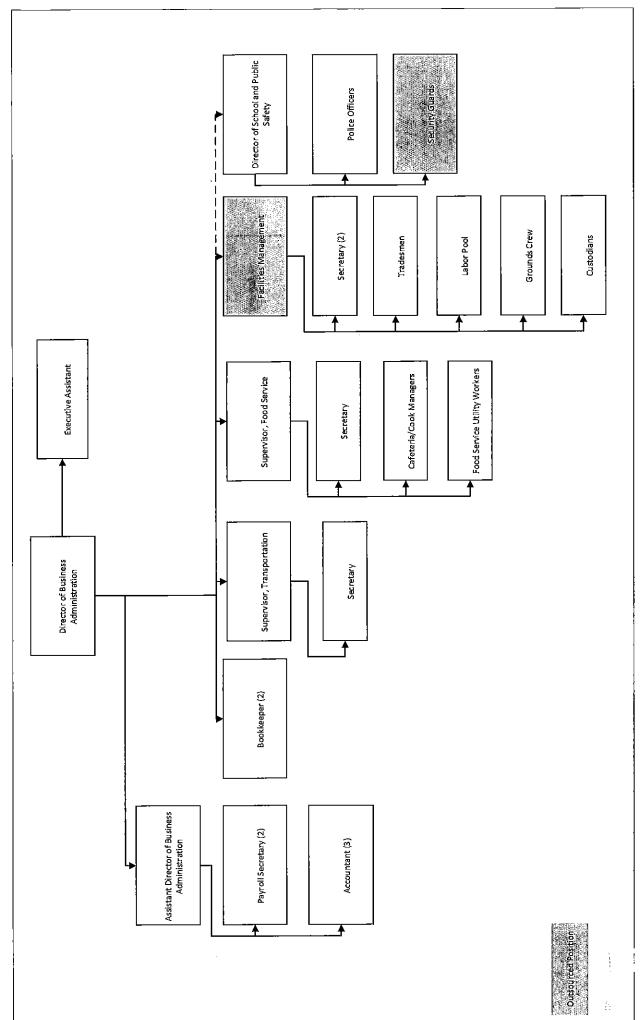




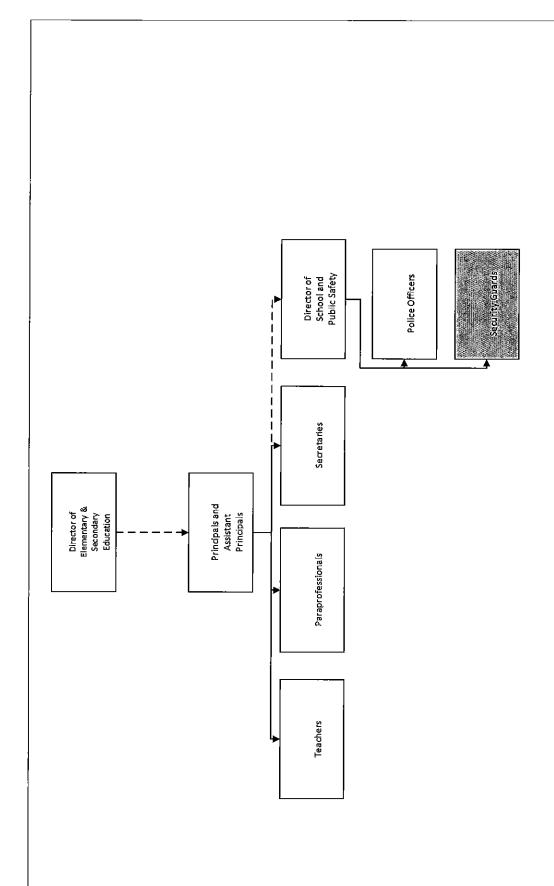




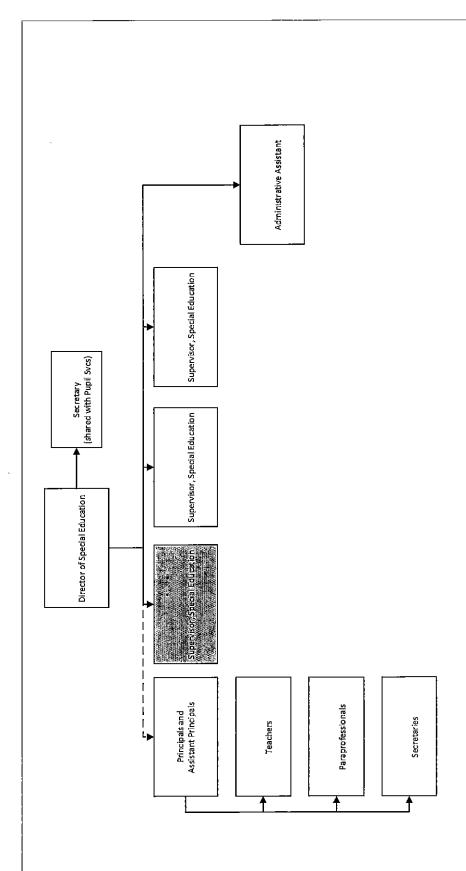




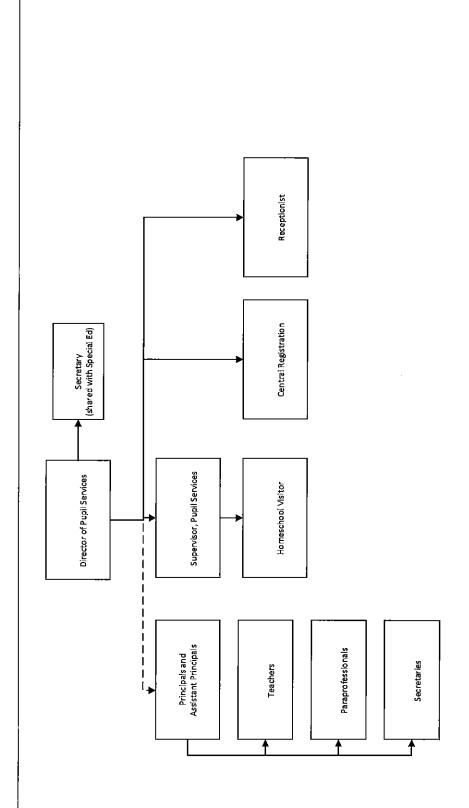
Page 7



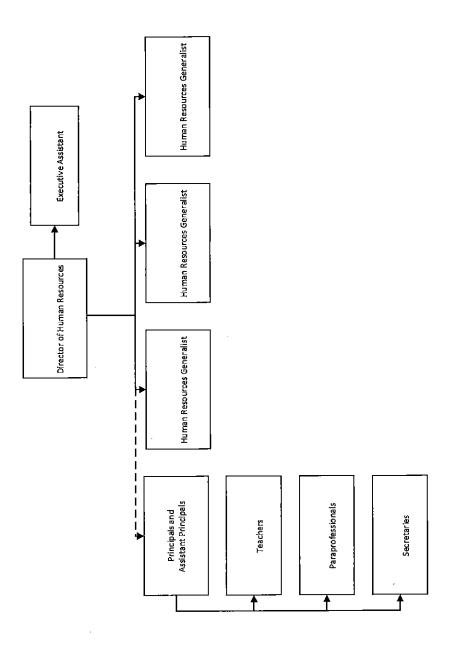


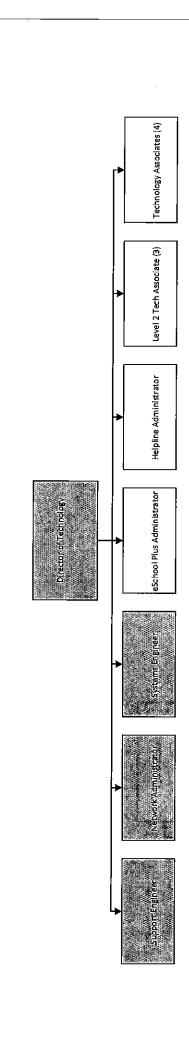














Printed 2/9/2018 1:26:40 PM

Page - 1 of 1

Val Number	<u>Description</u>	<u>Justification</u>
16015	REP Fund 51: Object 300 is greater than object 500. Purchased services for food service contracted services should be coded to objects 571 and 572. Correct or enter a justification.	Food Service Directors secretary position is temporarily being filled by a Temp Employment Agency.
	REP Fund 51 Object 300: \$8,550.00 REP Fund 51 Object 500: \$1,488.00	
50470	SESS - 2440 Nursing Services: SESS Schedule amounts for Special Education vary from prior year by 40% or more. Correct the data or enter a justification.	Discontinued Services.
	SESS Schedule 2440: \$0.00 Prior Year SESS Schedule 2440: \$1,126.70	

Page - 1 of 4

LEA: 124151902 Coatesville Area SD

Printed 2/9/2018 1:26:10 PM

Amounts Expressed in Whole Dollars	<u>General Fund</u> (10)	Public Purpose Trust (27)	Other Compt Approved (28)	Athletic / Activity (29)	Capital Reserve (690, 1850) (31)
Assets And Deferred Outflows Of Resources					,,
Assets					
0100 Cash and Cash Equivalents	19,879,880				
0110 Investments					
0120 Taxes Receivable	6,148,406				
0130 Due From Other Funds	1,202,899				
0141 Due From Other Governments					
0142 State Revenue Receivable	8,223,719				
0143 Federal Revenue Receivable	1,195,591				
0145 Other Intergovernmental Revenue Receivable					
0146 Due from Primary Government					
0147 Due from Component Unit					
0150 Other Receivables	871,291				
0170 Inventories					
0180 Prepaid Expenses (Expenditures)	100				
0190 Other Current Assets					
Total Assets	\$37,521,886				
0910 Deferred Outflows of Resources					
Total Assets And Deferred Outflows Of Resources	\$37,521,886				

Printed 2/9/2018 1:26:10 PM

Page - 2 of 4

Amounts Expressed in Whole Dollars	<u>Capital Reserve (1431)</u> (32)	Other Capital Projects Fund (39)	Debt Service (40)	Permanent (90)	Total Governmental Funds
Assets And Deferred Outflows Of Resources					
Assets					
0100 Cash and Cash Equivalents	90,341	7,225,712			27,195,933
0110 Investments					
0120 Taxes Receivable					6,148,406
0130 Due From Other Funds					1,202,899
0141 Due From Other Governments					
0142 State Revenue Receivable					8,223,719
0143 Federal Revenue Receivable					1,195,591
0145 Other Intergovernmental Revenue Receivable					
0146 Due from Primary Government					
0147 Due from Component Unit					
0150 Other Receivables		29,361			900,652
0170 Inventories					
0180 Prepaid Expenses (Expenditures)					100
0190 Other Current Assets					
Total Assets	\$90,341	\$7,255,073			\$44,867,300
0910 Deferred Outflows of Resources					
Total Assets And Deferred Outflows Of Resources	\$90,341	\$7,255,073			\$44,867,300

Printed 2/9/2018 1:26:10 PM

Page - 3 of 4

Amounts Expressed in Whole Dollars	<u>General Fund</u> (<u>10)</u>	Public Purpose Trust (27)	Other Compt Approved (28)	Athletic / Activity (29)	<u>Capital Reserve (690, 1850)</u> (31)
Liabilities And Deferred Inflows Of Resources And Fund Balances					
Liabilities					
0400 Due to Other Funds					
0411 Due to Other Governments					
0412 Due to Primary Government					
0413 Due to Component Unit					
0420 Accounts Payable	9,100,095				
0430 Contracts Payable					
0440 Current Portion of Long-Term Debt					
0450 Short-Term Payables					
0461 Accrued Salaries and Benefits					
0462 Payroll Deductions and Withholding	10,462,802				
0480 Unearned Revenues	5,966,730				
0490 Other Current Liabilities					
Total Liabilities	\$25,529,627				
0950 Deferred Inflows of Resources					
Fund Balances					
0810 Nonspendable Fund Balance					
0820 Restricted Fund Balance					
0830 Committed Fund Balance					
0840 Assigned Fund Balance					
0850 Unassigned Fund Balance	11,992,259				
Total Fund Balances	\$11,992,259				
Total Liabilities, Deferred Inflows Of Resources And Fund Balances	\$37,521,886				

Printed 2/9/2018 1:26:10 PM

Page - 4 of 4

Amounts Expressed in Whole Dollars	<u>Capital Reserve (1431)</u> (32)	Other Capital Projects Fund (39)	Debt Service (40)	Permanent (90)	Total Governmental Funds
Liabilities And Deferred Inflows Of Resources And Fund Balances					
Liabilities					
0400 Due to Other Funds					
0411 Due to Other Governments					
0412 Due to Primary Government					
0413 Due to Component Unit					
0420 Accounts Payable		23,449			9,123,544
0430 Contracts Payable					
0440 Current Portion of Long-Term Debt					
0450 Short-Term Payables					
0461 Accrued Salaries and Benefits					
0462 Payroll Deductions and Withholding					10,462,802
0480 Unearned Revenues					5,966,730
0490 Other Current Liabilities					
Total Liabilities		\$23,449			\$25,553,076
0950 Deferred Inflows of Resources					
Fund Balances					
0810 Nonspendable Fund Balance	90,341				90,341
0820 Restricted Fund Balance					
0830 Committed Fund Balance		7,231,624			7,231,624
0840 Assigned Fund Balance					
0850 Unassigned Fund Balance					11,992,259
Total Fund Balances	\$90,341	\$7,231,624			\$19,314,224
Total Liabilities, Deferred Inflows Of Resources And Fund Balance	\$90,341	\$7,255,073			\$44,867,300

Statement of Revenues, Expenditures, and Changes in Fund Balances - Governmental Funds (REG)

Page - 1 of 4

LEA: 124151902 Coatesville Area SD

Printed 2/9/2018 1:26:11 PM

Amounts Expressed in Whole Dollars	General Fund (10)	Public Purpose Trust (27)	Other Compt Approved (28)	Athletic / Activity (29)	Capital Reserve (690. 1850) (31)
Revenues					, _
6000 Revenue from Local Sources	103,455,486				
7000 Revenue from State Sources	53,696,864				
8000 Revenue from Federal Sources	2,300,452				
Total Revenues	\$159,452,802				
Expenditures					
1000 Instruction	104,603,633				
2000 Support Services	37,801,277				
3000 Operation of Non-Instructional Services	1,128,909				
4000 Facilities Acquisition, Construction and Improvement Services					
5110 Debt Service	15,149,622				
5130 Refund of Prior Year Revenues / Receipts	103				
5140 Short-Term Borrowing – Interest and Costs					
Total Expenditures	\$158,683,544				

\$769,258

Other Financing Sources (Uses)

9110	Face	Value of	Bonds	Issued
------	------	----------	-------	--------

9120 Proceeds from Refunding of Bonds

Excess (Deficiency) Of Revenues Over Expenditures

- 9130 Bond Premiums
- 9200 Proceeds from Extended-Term Financing
- 9300 Interfund Transfers IN
- 9400 Sale of or Compensation for Loss of Fixed Assets
- 9710 Transfers from Component Units
- 9720 Transfers from Primary Governments
- 9910 Other Financing Sources Not Listed in the 9000 Series
- 9990 Insurance Recoveries
- 5120 Debt Service Refunded Bonds
- 5150 Bond Discounts
- 5200 Interfund Transfers Out
- 5300 Transfers Out to Component Units/Primary Governments

Total Other Financing Sources (Uses)

Printed 2/9/2018 1:26:11 PM

Page - 2 of 4

Amounts Expressed in Whole Dollars	<u>Capital Reserve (1431)</u> (32)	Other Capital Projects Fund (39)	<u>Debt Service</u> (40)	Permanent (90)	Total Governmental Funds
Revenues					
6000 Revenue from Local Sources	112	11,929			103,467,527
7000 Revenue from State Sources					53,696,864
8000 Revenue from Federal Sources					2,300,452
Total Revenues	\$112	\$11,929			\$159,464,843
Expenditures					
1000 Instruction					104,603,633
2000 Support Services		76			37,801,353
3000 Operation of Non-Instructional Services					1,128,909
4000 Facilities Acquisition, Construction and Improvement Services		1,224,197			1,224,197
5110 Debt Service					15,149,622
5130 Refund of Prior Year Revenues / Receipts					103
5140 Short-Term Borrowing – Interest and Costs					
Total Expenditures		\$1,224,273			\$159,907,817
Excess (Deficiency) Of Revenues Over Expenditures	\$112	(\$1,212,344)			(\$442,974)

Other Financing Sources (Uses)

- 9110 Face Value of Bonds Issued
- 9120 Proceeds from Refunding of Bonds
- 9130 Bond Premiums
- 9200 Proceeds from Extended-Term Financing
- 9300 Interfund Transfers IN
- 9400 Sale of or Compensation for Loss of Fixed Assets
- 9710 Transfers from Component Units
- 9720 Transfers from Primary Governments
- 9910 Other Financing Sources Not Listed in the 9000 Series
- 9990 Insurance Recoveries
- 5120 Debt Service Refunded Bonds
- 5150 Bond Discounts
- 5200 Interfund Transfers Out
- 5300 Transfers Out to Component Units/Primary Governments

Total Other Financing Sources (Uses)

2015-2016 PDE-2057 Annual Financial Report - 06/30/2016 Fiscal Year End

LEA: 124151902 Coatesville Area SD

Printed 2/9/2018 1:26:11 PM

Statement of Revenues, Expenditures, and Changes in Fund Balances - Governmental Funds (REG)

Page - 3 of 4

Amounts Expressed in Whole Dollars	<u>General Fund</u> (10)	Public Purpose Trust (27)	Other Compt Approved (28)	Athletic / Activity (29)	<u>Capital Reserve (690, 1850)</u>
					<u>(31)</u>
Special And Extraordinary Items					
9920 Special Items – Gains					
9930 Extraordinary Items – Gains					
5520 Special Items – Losses					
5530 Extraordinary Items – Losses					
Net Change In Fund Balances	\$769,258				
Fund Balance					
0001 Fund Balance - Beginning of Fiscal Year	11,223,004				
Fund Balance - End Of Year	\$11,992,262				

Amounts Expressed in Whole Dollars

Permanent

Debt Service

LEA: 124151902 Coatesville Area SD

Printed 2/9/2018 1:26:11 PM

Page - 4 of 4

Total Governmental

	(32)	<u>Fund</u> (<u>39)</u>	<u>(40)</u>	<u>(90)</u>	<u>Funds</u>
Special And Extraordinary Items					
9920 Special Items – Gains					
9930 Extraordinary Items – Gains					
5520 Special Items – Losses					
5530 Extraordinary Items – Losses					
Net Change In Fund Balances	\$112	(\$1,212,344)			(\$442,974)
Fund Balance					
0001 Fund Balance - Beginning of Fiscal Year	90,229	8,443,968			19,757,201
Fund Balance - End Of Year	\$90,341	\$7,231,624			\$19,314,227

Other Capital Projects

Capital Reserve (1431)

Printed 2/9/2018 1:26:12 PM

Page - 1 of 2

Amounts Expressed in Whole Dollars	Food Service (51)	<u>Child Care</u> <u>Operations</u> (52) Other Enterprise (58)	<u>TOTAL</u>	Internal Service (60)
Assets And Deferred Outflows Of Resources				
Current Assets				
0100 Cash and Cash Equivalents	1,930,984		1,930,984	
0110 Investments				
0130 Due From Other Funds				
0141 Due From Other Governments				
0142 State Revenue Receivable	3,238		3,238	
0143 Federal Revenue Receivable	66,404		66,404	
0146 Due from Primary Government				
0147 Due from Component Unit				
0150 Other Receivables	11,330		11,330	
0170 Inventories	26,290		26,290	
0180 Prepaid Expenses (Expenditures)				
0190 Other Current Assets				
Total Current Assets	\$2,038,246		\$2,038,246	
Noncurrent Assets				
0211 Land				
0212 Site Improvements (Net)				
0220 Buildings and Building Improvements (Net)				
0230 Machinery, Equipment and Furniture (Net)	94,083		94,083	
0250 Construction in Progress				
0260 Long Term Prepayments				
0290 Other Noncurrent Assets				
Total Noncurrent Assets	\$94,083		\$94,083	
0910 Deferred Outflows of Resources	269,000		269,000	
Total Assets And Deferred Outflows Of Resources	\$2,401,329		\$2,401,329	

Printed 2/9/2018 1:26:12 PM

Page - 2 of 2

Amounts Expressed in Whole Dollars	Food Service (51)	<u>Child Care</u> <u>Operations</u> (52)	Other Enterprise (58)	TOTAL	Internal Service (60)
Liabilities And Deferred Inflows Of Resources And Net Position		(32)			
Current Liabilities					
0400 Due to Other Funds	1,202,899			1,202,899	
0411 Due to Other Governments					
0413 Due to Component Unit					
0420 Accounts Payable	8,395			8,395	
0430 Contracts Payable					
0440 Current Portion of Long-Term Debt					
0450 Short-Term Payables					
0461 Accrued Salaries and Benefits	11,953			11,953	
0462 Payroll Deductions and Withholding	570,623			570,623	
0480 Unearned Revenues					
0490 Other Current Liabilities					
Total Current Liabilities	\$1,793,870			\$1,793,870	
Noncurrent Liabilities					
0510 Bonds Payable					
0520 Extended-Term Financing Agreements Payable					
0530 Lease-Purchase Obligations					
0540 Accumulated Compensated Absences	20,018			20,018	
0550 Authority Lease Obligations					
0560 Other Post-Employment Benefits (OPEB)	85,694			85,694	
0570 Net Pension Liability	3,104,000			3,104,000	
0599 Other Noncurrent Liabilities					
Total Noncurrent Liabilities	\$3,209,712			\$3,209,712	
Total Liabilities	\$5,003,582			\$5,003,582	
0950 Deferred Inflows of Resources	21,000			21,000	
Net Position					
0791 Net Investment in Capital Assets	94,083			94,083	
0008 Restricted Net Position (0792 – 0798)					
0799 Unrestricted Net Position	(2,717,336)			(2,717,336)	
Total Net Position	(\$2,623,253)			(\$2,623,253)	
Total Liabilities And Deferred Inflows Of Resources And Net Position	\$2,401,329			\$2,401,329	

Printed 2/9/2018 1:26:13 PM

Page - 1 of 2

Amounts Expressed in Whole Dollars	Food Service (51)	Child Care Operations (52)	Other Enterprise (58)	TOTAL	Internal Service (60)
Operating Revenues					
6600 Food Service Revenue	508,915			508,915	
0071 Charges for Services	103,747			103,747	
0072 Other Operating Revenue					
Total Operating Revenues	\$612,662			\$612,662	
Operating Expenses					
100 Personnel Services – Salaries	837,954			837,954	!
200 Personnel Services – Employee Benefits	630,661			630,661	Į
300 Purchased Professional and Technical Services	8,550			8,550	l
400 Purchased Property Services	9,565			9,565	l
500 Other Purchased Services	1,488			1,488	l
600 Supplies	1,510,953			1,510,953	Į
740 Depreciation					
810 Dues and Fees					
890 Miscellaneous Expenditures	631			631	
Total Operating Expenses	\$2,999,802			\$2,999,802	
Operating Income (Loss)	(\$2,387,140)			(\$2,387,140)	
Non Operating Revenues (Expenses)					
6500 Earnings on Investments	2,646			2,646	
6920 Contributions and Donations from Private Sources					
6930 Gains or Losses on Sale of Fixed Assets					
6991 Refunds of a Prior Year Expenditure					
7000 Revenue from State Sources	109,552			109,552	
8000 Revenue from Federal Sources	2,330,070			2,330,070	
820 Claims and Judgments Against the LEA					
830 Interest					
TOTAL Non Operating Revenues (Expenses)	\$2,442,268			\$2,442,268	
Income (Loss) Before Contributions And Transfers	\$55,128			\$55,128	

Printed 2/9/2018 1:26:13 PM

Page - 2 of 2

Amounts Expressed in Whole Dollars	Food Service (51)	Child Care Operations (52)	Other Enterprise (58)	TOTAL	Internal Service (60)
Contributions, Transfers, and Special and Extraordinary Items					
5200 Interfund Transfers – Out					
5300 Transfers Out to Component Units/Primary Governments					
5520 Special Items – Losses					
5530 Extraordinary Items – Losses					
9300 Interfund Transfers - IN					
9500 Capital Contributions					
9700 Transfers IN From Component Units/Primary Governments					
9920 Special Items – Gains					
9930 Extraordinary Items – Gains					
Change In Net Position	\$55,128			\$55,128	
0002 Net Position - Beginning of Fiscal Year	(2,678,381)			(2,678,381)	
0003 Accounting Changes / Residual Equity Transfers					
Net Position - End Of Year	(\$2,623,253)			(\$2,623,253)	

Printed 2/9/2018 1:26:15 PM					Page - 1 of 3
Amounts Expressed in Whole Dollars	Food Service (51)	Child Care Operations (52)	Other Enterprise (58)	TOTAL	Internal Service(60)
Cash Flows From Operating Activities					
0011 Cash Receipts From Users	609,850			609,850	
0012 Cash Receipts From Assessments Made to Other Funds					
0013 Cash Receipts From Earnings on Investments					
0014 Cash Receipts From Other Operating Revenue					I
0015 Cash Payments To Employees For Services	1,512,706			1,512,706	l
0016 Cash Payments For Insurance Claims					
0017 Cash Payments To Suppliers For Goods and Services	1,200,601			1,200,601	
0018 Cash Payments For Other Operating Expenses					
Net Cash Provided By (Used For) Operating Activities	(\$2,103,457)			(\$2,103,457)	
Cash Flows From Non-Capital Financing Activities					
0021 Receipts From Local Sources - 6000					
0022 Receipts From State Sources - 7000	110,774			110,774	1
0023 Receipts From Federal Sources -8000	2,338,862			2,338,862	1
0024 Notes and Loans Received (Repaid)					1
0025 Interest Paid on Notes/Loans - 5100-830					
0026 Operating Transfers In (Out)/Residual Equity Trans					
0027 Operating Transfers In (Out) Primary Government / Comp Unit	(243,040)			(243,040)	
0028 Receipts From Refund of Prior Year Expenditures - 6991					
0029 Special and Extraordinary Gains (losses)					
Net Cash Prov By (Used for) Non-Capital Financing Activities	\$2,206,596			\$2,206,596	
Cash Flows From Capital and Related Financing Activities					
0031 Payments For Fac Acq, Const, and Imp - 4000					
0032 Gain / (Loss) on Sale of Fixed Assets - 6930					
0033 Proceeds From Extended Term Financing - 9200					I
0034 Principal Paid on Financing Agreements					
0035 Interest Paid on Financing Agreements - 5100-830					
0036 (Inc) Dec in Contributed Capital					
Net Cash Prov By (Used for) Capital and Related Financing Activities					
Cash Flows From Investing Activities					
0041 Earnings on Investments - 6500	2,646			2,646	
0042 Purchase of Inv Securities / Deposits to Inv Pools					
0043 Receipts From Investment Pool Withdrawals					
0044 Proceeds from Sale and Maturity of Inv Securities					
0045 Loans Received (Paid)					
Net Cash Prov By (Used for) Investing Activities	\$2,646			\$2,646	
	Do	vac 26			

Page 26

Printed 2/9/2018 1:26:15 PM

Page - 2 of 3

	Food Service (51)	Child Care Operations (52)	Other Enterprise (58)	TOTAL	Internal Service (60)
Net Increase (Decrease) in Cash Flows	105,785	<u>(02)</u>	<u>(00)</u>	105,785	(00)
0004 Cash and Cash Equivalents Beginning of Year	1,825,199			1,825,199	
Cash and Cash Equivalents at Year End	\$1,930,984			\$1,930,984	
Odon dila Odon Equivalente di Tedi Elia	ψ1,300,304			ψ1,300,30 -	
Reconciliation of Operating Income (Loss) To Net Cash Provided by (Used For) Operating Activities					
0005 Operating Income (Loss) per REP	(2,387,140)			(2,387,140)	
Adjustments					
0051 Depreciation and Net Amortization					
0052 Provision for Uncollectible Accounts					
0053 Other Adjustments					
Effect of Changes in Assets, Liabilities, Deferred Outflows and Deferred Inflows					
0054 (Inc) Dec In Accounts Receivable (0120-0150)	(2,812)			(2,812)	
0055 Advances to Other Funds (0160)					
0056 (Inc) Dec in Inventories (0170)	10,651			10,651	
0057 (Inc) Dec in Prepaid Expenses (0180)					
0058 (Inc) Dec in Other Current or Noncurrent Assets					
0064 Deferred Outflows (0910)					
0059 Inc (Dec) in Accounts Payable (0400-0450)	319,935			319,935	
0060 Inc (Dec) in Accrued Salaries/Benefits (0461)					
0065 Inc (Dec) in Net Pension Liabilities (0570)	52,000			52,000	
0066 Inc (Dec) in Other Postemp Benefit Oblig (0560)	(1,225)			(1,225)	
0061 Inc (Dec) in Payroll Deductions/Withholding (0462)					
0062 Inc (Dec) in Unearned Revenue (0480)					
0063 Inc (Dec) in Other Current or Noncurrent Liabilities	(94,866)			(94,866)	
0067 Deferred Inflows (0950)					
Total Adjustments	\$283,683			\$283,683	
Cash Provided By (Used for) Total	(\$2,103,457)			(\$2,103,457)	

Printed 2/9/2018 1:26:15 PM Page - 3 of 3

COMBINED STATEMENT OF CASH FLOWS

SCHEDULE OF NONCASH INVESTING, CAPITAL, AND FINANCING ACTIVITIES

Explanation of Transaction and Balance Sheet Effect
Amount

Total

Page - 1 of 4

LEA: 124151902 Coatesville Area SD

Printed 2/9/2018 1:26:16 PM

Amounts Expressed in Whole Dollars	Private Purpose Trust (71)	Investment Trust (72)	Pension Trust (73)	Activity (81)
Assets And Deferred Outflows Of Resources		,		,
Assets				
0100 Cash and Cash Equivalents	137,819			87,319
0110 Investments	13,793			
0130 Due From Other Funds	47,645			
0147 Due from Component Unit				
0150 Other Receivables				
0170 Inventories				
0180 Prepaid Expenses (Expenditures)				
0190 Other Current Assets				
0220 Buildings and Building Improvements (Net)				
0230 Machinery, Equipment and Furniture (Net)				
Total Assets	\$199,257			\$87,319
0910 Deferred Outflows of Resources				
Total Assets And Deferred Outflows Of Resources	\$199,257			\$87,319

Printed 2/9/2018 1:26:16 PM

Page - 2 of 4

Amounts Expressed in Whole Dollars	Other Agency (89)	<u>Discrete Component Units</u> (98)	<u>Discrete Component Units</u> (99)	Total Fiduciary Funds
Assets And Deferred Outflows Of Resources				
Assets				
0100 Cash and Cash Equivalents	197,921			423,059
0110 Investments				13,793
0130 Due From Other Funds				47,645
0147 Due from Component Unit				
0150 Other Receivables				
0170 Inventories				
0180 Prepaid Expenses (Expenditures)				
0190 Other Current Assets				
0220 Buildings and Building Improvements (Net)				
0230 Machinery, Equipment and Furniture (Net)				
Total Assets	\$197,921			\$484,497
0910 Deferred Outflows of Resources				
Total Assets And Deferred Outflows Of Resources	\$197,921			\$484,497

Page - 3 of 4

\$87,319

LEA: 124151902 Coatesville Area SD

Printed 2/9/2018 1:26:16 PM

Total Net Position

Total Liabilities, Deferred Inflows Of Resources And Net Position

Pension Trust Amounts Expressed in Whole Dollars **Private Purpose Trust Investment Trust Activity** (71)(72)<u>(73)</u> (81) Liabilities, Deferred Inflows Of Resources And Net Position Liabilities 0400 Due to Other Funds 0411 Due to Other Governments 0412 Due to Primary Government 0413 Due to Component Unit 0420 Accounts Payable 1,035 3,078 0430 Contracts Payable 0450 Short-Term Payables 0461 Accrued Salaries and Benefits 0462 Payroll Deductions and Withholding 0480 Unearned Revenues 0490 Other Current Liabilities \$1,035 \$3,078 **Total Liabilities** 0950 Deferred Inflows of Resources 84,241 **Net Position** 0791 Net Investment in Capital Assets 0009 Restricted Net Position (0792 – 0798) 198,222 0799 Unrestricted Net Position

\$198,222

\$199,257

Printed 2/9/2018 1:26:16 PM

Page - 4 of 4

Amounts Expressed in Whole Dollars	Other Agency (89)	Discrete Component Units (98)	Discrete Component Units (99)	Total Fiduciary Funds
Liabilities, Deferred Inflows Of Resources And Net Position				
Liabilities				
0400 Due to Other Funds				
0411 Due to Other Governments				
0412 Due to Primary Government				
0413 Due to Component Unit				
0420 Accounts Payable	47,720			51,833
0430 Contracts Payable				
0450 Short-Term Payables				
0461 Accrued Salaries and Benefits				
0462 Payroll Deductions and Withholding				
0480 Unearned Revenues				
0490 Other Current Liabilities				
Total Liabilities	\$47,720			\$51,833
0950 Deferred Inflows of Resources	150,201			234,442
Net Position				
0791 Net Investment in Capital Assets				
0009 Restricted Net Position (0792 – 0798)				198,222
0799 Unrestricted Net Position				
Total Net Position				\$198,222
Total Liabilities, Deferred Inflows Of Resources And Net Position	\$197,921			\$484,497

Printed 2/9/2018 1:26:16 PM

Page - 1 of 1

Amounts Expressed in Whole Dollars	Private Purpose Trust (71)	Investment Trust (72)	Pension Trust (73)	Discrete Component Units (98)	Discrete Component Units (99)	<u>Total Fiduciary</u> <u>Funds</u>
Additions						
0091 Gifts and Contributions	119,859					119,859
0092 Other Additions						
Deductions						
0093 Scholarships Awarded	89,595					89,595
0094 Other Deductions						
Change In Net Position	\$30,264					\$30,264
0006 Net Position – Beginning of Fiscal Year	167,958					167,958
0007 Net Position Held in Trust for Pension Benefits						
Net Position - End of Fiscal Year	\$198,222					\$198,222

Printed 2/9/2018 1:26:17 PM

General Fund (10) Page - 1 of 3

	Revenue Reported <u>In Current Year</u>	Current Year Tax Accrual	Prior Year <u>Tax Accrual</u>	Taxes Collected In Current Year
Revenue from Local Sources				
6111 Current Real Estate Taxes	86,671,881.00			86,671,881.00
6112 Interim Real Estate Taxes	221,553.03			221,553.03
6113 Public Utility Realty Taxes	105,333.28			105,333.28
6143 Current Act 511 Local Services Taxes	83,337.25			83,337.25
6151 Current Act 511 Earned Income Taxes	7,929,872.02			7,929,872.02
6153 Current Act 511 Real Estate Transfer Taxes	1,471,527.75			1,471,527.75
6411 Delinquent Real Estate Taxes	4,592,382.43			4,592,382.43
6500 Earnings on Investments	120,195.37			
6700 Revenues from LEA Activities	82,620.00			
6832 Federal IDEA Revenue Received as Pass Through	1,082,261.90			
6910 Rentals	156,961.74			
6920 Contributions and Donations from Private Sources	12,440.00			
6944 Receipts from Other LEAs in Pennsylvania - Education	331,148.79			
6991 Refunds of a Prior Year Expenditure	373,930.10			
6992 Energy Efficiency Revenues and Incentives	62,165.70			
6999 Other Revenues Not Specified Above	157,875.86			
TOTAL Revenue from Local Sources	\$103,455,486.22			\$101,075,886.76

Detail of General Fund Revenues and Other Financing Sources - (REV)

General Fund (10)

Page - 2 of 3

Revenue Reported In Current Year

Revenue from State Sources

Printed 2/9/2018 1:26:17 PM

LEA: 124151902 Coatesville Area SD

7110 Basic Education Funding	24,003,843.05	
7160 Tuition for Orphans Subsidy	204,616.99	
7271 Special Education funds for School-Aged Pupils	4,842,613.80	
7311 Pupil Transportation Subsidy	4,703,120.81	
7312 Nonpublic and Charter School Pupil Transportation Subsidy	1,070,685.00	
7320 Rental and Sinking Fund Payments / Building Reimbursement Subsidy	5,619,768.79	
7330 Health Services (Medical, Dental, Nurse, Act 25)	127,823.11	
7340 State Property Tax Reduction Allocation	3,917,026.30	
7505 Ready to Learn Block Grant	1,103,925.00	
7599 Other State Revenue Not Listed Elsewhere in the 7000 Series	8,895.00	
7810 State Share of Social Security and Medicare Taxes	1,678,704.76	
7820 State Share of Retirement Contributions	6,415,841.16	
TOTAL Revenue from State Sources	\$53,696,863.77	

Detail of General Fund Revenues and Other Financing Sources - (REV)

LEA: 124151902 Coatesville Area SD

General Fund (10)

Page - 3 of 3

Revenue Reported In Current Year

Revenue from Federal Sources

Printed 2/9/2018 1:26:17 PM

8514 NCLB, Title I - Improving the Academic Achievement of the Disadvantaged	1,508,632.00	
8515 NCLB, Title II - Preparing, Training and Recruiting High Quality Teachers and Principals	664,225.23	
8516 NCLB, Title III - Language Instruction for Limited English Proficient and Immigrant Students	27,199.00	
8690 Other Restricted Federal Grants-in-Aid Through the Commonwealth of PA	24,076.00	
8810 School-Based Access Medicaid Reimbursement Program (SBAP) Reimbursements (Access)	52,564.19	
8820 Medical Assistance Reimbursement for Administrative Claiming (Quarterly) Program	23,755.55	
TOTAL Revenue from Federal Sources	\$2,300,451.97	
TOTAL FROM ALL SOURCES	\$159,452,801.96	\$101,075,886.76

2015-2016 PDE-2057 Annual Financial Report - 06/30/2016 Fiscal Year End

Summary of General Fund Revenues and Other Financing Sources - (REVS)

LEA: 124151902 Coatesville Area SD

Printed 2/9/2018 1:26:17 PM

General Fund (10) Page - 1 of 1

Revenue from Local Sources 103,455,486.22 Revenue from State Sources 53,696,863.77 2,300,451.97 Revenue from Federal Sources Other Financing Sources

\$159,452,801.96 **TOTAL FROM ALL SOURCES**

Page - 1 of 23

34.818.528.49

\$34,818,528.49

2,619,589.77

8,978,259.40

151.518.08

122,193.94

306,132.56

9,647,085.43

\$21,824,779.18

10,387,742.72

1,515,893.91

1,135,523.14

1,484,053.41

7,349.83

162.581.81

\$169,931.64

401,293.58

171.650.73

26,293,521.54

2,600,984.00

2,227,436.20

\$32,011,210.22

166,328.00

142,281.22

1.491.59

1,597.34

710,414.09

268,783.51

\$1,022,824.47

43.626.87

15,623.61 7,224.22

\$22,847.83

4,626.02

\$14,634,115.69

110.902.51

Total

Page 38

Printed 2/9/2018 1:26:19 PM

General Fund (10) 1000 Instruction

100 Personnel Services - Salaries

100 Personnel Services - Salaries

Total Personnel Services - Salaries 200 Personnel Services - Employee Benefits

220 Social Security Contributions 230 PSERS Retirement Contributions

240 Tuition Reimbursement 250 Unemployment Compensation

260 Workers' Compensation

270 Group Insurance - Self-Insurance

Total Personnel Services - Employee Benefits

300 Purchased Professional and Technical Services 322 Professional Educational Services - lus

323 Professional Educational Services – Other Educational Agencies 324 Professional Educational Services - Employee Training and Development Services

329 Professional Educational Services - Other 330 Other Professional Services

Total Purchased Professional and Technical Services 400 Purchased Property Services

430 Repairs and Maintenance Services 440 Rentals

Total Purchased Property Services

500 Other Purchased Services 510 Student Transportation Services

550 Printing and Binding 561 Tuition To Other School Districts Within the State

562 Tuition To Pennsylvania Charter Schools 564 Tuition To Career and Technology Centers

566 Tuition To Institutions of Higher Education and Technical Institutes 567 Tuition To Approved Private Schools (APS) and PA Chartered Schools for the Deaf and Blind

568 Tuition To Private Residential Rehabilitative Institutions (PRRI) [In-State] and Detention Centers 580 Travel

591 Services Purchased Locally

Total Other Purchased Services 600 Supplies

610 General Supplies 640 Books and Periodicals

760 Equipment - Replacement

Total Property

650 Supplies & Fees - Technology Related **Total Supplies**

700 Property 750 Equipment - Original and Additional

Printed 2/9/2018 1:26:19 PM Page - 2 of 23

General Fund (10)

1000 Instruction Total

800 Other Objects

810 Dues and Fees
837.50
820 Claims and Judgments Against the LEA
98,558.16

Total Other Objects \$99,395.66

Total 1000 Instruction \$104,603,633.18

Printed 2/9/2018 1:26:19 PM

Page - 3 of 23

General Fund (10)				
1100 Regular Programs – Elementary / Secondary	<u>Elementary</u>	<u>Secondary</u>	<u>Federal</u>	<u>Total</u>
100 Personnel Services – Salaries				
100 Personnel Services – Salaries	14,931,907.19	12,973,925.29	720,496.83	28,626,329.31
Total Personnel Services – Salaries	\$14,931,907.19	\$12,973,925.29	\$720,496.83	\$28,626,329.31
200 Personnel Services – Employee Benefits				
220 Social Security Contributions	1,122,390.56	976,672.38	54,323.68	2,153,386.62
230 PSERS Retirement Contributions	3,858,478.34	3,346,710.89	185,748.73	7,390,937.96
240 Tuition Reimbursement	90,078.05	61,440.03		151,518.08
250 Unemployment Compensation	50,189.73	42,310.37	2,888.82	95,388.92
260 Workers' Compensation	131,549.68	114,374.90	6,275.72	252,200.30
270 Group Insurance – Self-Insurance	4,236,099.69	3,464,919.42	200,460.15	7,901,479.26
Total Personnel Services – Employee Benefits	\$9,488,786.05	\$8,006,427.99	\$449,697.10	\$17,944,911.14
300 Purchased Professional and Technical Services				
322 Professional Educational Services – lus		152,522.42		152,522.42
324 Professional Educational Services – Employee Training and Development Services		5,687.00	80,825.44	86,512.44
329 Professional Educational Services – Other	511,137.71	193,840.27		704,977.98
330 Other Professional Services	837.75	1,662.25		2,500.00
Total Purchased Professional and Technical Services	\$511,975.46	\$353,711.94	\$80,825.44	\$946,512.84
400 <u>Purchased Property Services</u>				
430 Repairs and Maintenance Services	1,438.27	3,485.00		4,923.27
440 Rentals	81,848.67	77,981.54		159,830.21
Total Purchased Property Services	\$83,286.94	\$81,466.54		\$164,753.48
500 Other Purchased Services				
510 Student Transportation Services	4,285.23	5,379.54	373.19	10,037.96
550 Printing and Binding	2,174.35	2,451.67		4,626.02
561 Tuition To Other School Districts Within the State	40.004.005.00	87,352.64		87,352.64
562 Tuition To Pennsylvania Charter Schools	12,634,895.83	6,055,778.47		18,690,674.30
566 Tuition To Institutions of Higher Education and Technical Institutes		166,328.00		166,328.00
568 Tuition To Private Residential Rehabilitative Institutions (PRRI) [In-State] and Detention Centers 580 Travel	26.00	139,662.28 38.15		139,662.28 125.05
Total Other Purchased Services	86.90 \$12,641,442.31		\$373.19	
	\$12,041,442.31	\$6,456,990.75	\$373.19	\$19,098,806.25
600 Supplies	402.044.46	452 500 00	204 044 27	000 450 70
610 General Supplies	163,041.46	152,500.99	364,911.27	680,453.72
640 Books and Periodicals	41,033.99	22,312.33	200,697.63	264,043.95
650 Supplies & Fees – Technology Related	31.84	34,095.76	AF0F 000 00	34,127.60
Total Supplies	\$204,107.29	\$208,909.08	\$565,608.90	\$978,625.27
700 Property				
750 Equipment – Original and Additional	1,433.83	4,944.97		6,378.80
760 Equipment – Replacement	5,162.90	1,273.08		6,435.98
Total Property	\$6,596.73	\$6,218.05		\$12,814.78
800 Other Objects				
810 Dues and Fees	81.26	161.24		242.50

Printed 2/9/2018 1:26:19 PM Page - 4 of 23

1100 Regular Programs – Elementary / Secondary	<u>Elementary</u>	<u>Secondary</u>	<u>Federal</u>	<u>Total</u>
Total Other Objects	\$81.26	\$161.24		\$242.50
Total 1100 Regular Programs – Elementary / Secondary	\$37,868,183.23	\$28,087,810.88	\$1,817,001.46	\$67,772,995.57

810 Dues and Fees

Printed 2/9/2018 1:26:19 PM

Page - 5 of 23

242.50

General Fund (10)			
1110 Regular Programs	Elementary	<u>Secondary</u>	<u>Federal</u> <u>Total</u>
100 Personnel Services - Salaries			
100 Personnel Services – Salaries	14,931,907.19	12,973,925.29	27,905,832.48
Total Personnel Services – Salaries	\$14,931,907.19	\$12,973,925.29	\$27,905,832.48
200 Personnel Services – Employee Benefits			
220 Social Security Contributions	1,122,390.56	976,672.38	2,099,062.94
230 PSERS Retirement Contributions	3,858,478.34	3,346,710.89	7,205,189.23
240 Tuition Reimbursement	90,078.05	61,440.03	151,518.08
250 Unemployment Compensation	50,189.73	42,310.37	92,500.10
260 Workers' Compensation	131,549.68	114,374.90	245,924.58
270 Group Insurance – Self-Insurance	4,236,099.69	3,464,919.42	7,701,019.11
Total Personnel Services – Employee Benefits	\$9,488,786.05	\$8,006,427.99	\$17,495,214.04
300 Purchased Professional and Technical Services			
322 Professional Educational Services – lus		152,522.42	152,522.42
324 Professional Educational Services – Employee Training and Development Services		5,687.00	5,687.00
329 Professional Educational Services – Other	511,137.71	193,840.27	704,977.98
330 Other Professional Services	837.75	1,662.25	2,500.00
Total Purchased Professional and Technical Services	\$511,975.46	\$353,711.94	\$865,687.40
400 Purchased Property Services			
430 Repairs and Maintenance Services	1,438.27	3,485.00	4,923.27
440 Rentals	81,848.67	77,981.54	159,830.21
Total Purchased Property Services	\$83,286.94	\$81,466.54	\$164,753.48
500 Other Purchased Services			
510 Student Transportation Services	4,285.23	5,379.54	9,664.77
550 Printing and Binding	2,174.35	2,451.67	4,626.02
561 Tuition To Other School Districts Within the State		87,352.64	87,352.64
562 Tuition To Pennsylvania Charter Schools	12,634,895.83	6,055,778.47	18,690,674.30
566 Tuition To Institutions of Higher Education and Technical Institutes		166,328.00	166,328.00
568 Tuition To Private Residential Rehabilitative Institutions (PRRI) [In-State] and Detention Centers		139,662.28	139,662.28
580 Travel	86.90	38.15	125.05
Total Other Purchased Services	\$12,641,442.31	\$6,456,990.75	\$19,098,433.06
600 Supplies			
610 General Supplies	163,041.46	152,500.99	315,542.45
640 Books and Periodicals	41,033.99	22,312.33	63,346.32
650 Supplies & Fees – Technology Related	31.84	34,095.76	34,127.60
Total Supplies	\$204,107.29	\$208,909.08	\$413,016.37
700 Property			
750 Equipment – Original and Additional	1,433.83	4,944.97	6,378.80
760 Equipment – Replacement	5,162.90	1,273.08	6,435.98
Total Property	\$6,596.73	\$6,218.05	\$12,814.78
800 Other Objects			

81.26

161.24

Printed 2/9/2018 1:26:19 PM Page - 6 of 23

1110 Regular Programs	<u>Elementary</u>	<u>Secondary</u>	<u>Federal</u>	<u>Total</u>
Total Other Objects	\$81.26	\$161.24		\$242.50
Total 1110 Regular Programs	\$37,868,183.23	\$28,087,810.88		\$65,955,994.11

Printed 2/9/2018 1:26:19 PM Page - 7 of 23

General F	und ((1(J)
-----------	-------	-----	----

1190 Federally-Funded Regular Programs	<u>Elementary</u>	<u>Secondary</u>	<u>Federal</u>	<u>Total</u>
100 Personnel Services – Salaries				
100 Personnel Services – Salaries			720,496.83	720,496.83
Total Personnel Services – Salaries			\$720,496.83	\$720,496.83
200 Personnel Services – Employee Benefits				
220 Social Security Contributions			54,323.68	54,323.68
230 PSERS Retirement Contributions			185,748.73	185,748.73
250 Unemployment Compensation			2,888.82	2,888.82
260 Workers' Compensation			6,275.72	6,275.72
270 Group Insurance – Self-Insurance			200,460.15	200,460.15
Total Personnel Services – Employee Benefits			\$449,697.10	\$449,697.10
300 Purchased Professional and Technical Services				
324 Professional Educational Services – Employee Training and Development Services			80,825.44	80,825.44
Total Purchased Professional and Technical Services			\$80,825.44	\$80,825.44
500 Other Purchased Services				
510 Student Transportation Services			373.19	373.19
Total Other Purchased Services			\$373.19	\$373.19
600 Supplies				
610 General Supplies			364,911.27	364,911.27
640 Books and Periodicals			200,697.63	200,697.63
Total Supplies			\$565,608.90	\$565,608.90
Total 1190 Federally-Funded Regular Programs			\$1,817,001.46	\$1,817,001.46

Printed 2/9/2018 1:26:19 PM Page - 8 of 23

General Fund (10)				
1200 Special Programs – Elementary / Secondary	<u>Elementary</u>	<u>Secondary</u>	<u>Federal</u>	<u>Total</u>
100 Personnel Services – Salaries				
100 Personnel Services – Salaries	3,137,072.02	2,111,743.71	284,135.03	5,532,950.76
Total Personnel Services – Salaries	\$3,137,072.02	\$2,111,743.71	\$284,135.03	\$5,532,950.76
200 Personnel Services – Employee Benefits				
220 Social Security Contributions	236,147.30	158,784.50	21,403.67	416,335.47
230 PSERS Retirement Contributions	807,242.03	538,907.18	73,420.26	1,419,569.47
250 Unemployment Compensation	13,956.04 27,437.29	10,137.20	543.11 2,568.39	24,636.35 48,137.60
260 Workers' Compensation 270 Group Insurance – Self-Insurance	859,280.80	18,131.92 674,343.33	45,568.64	1,579,192.77
Total Personnel Services – Employee Benefits	\$1,944,063.46	\$1,400,304.13	\$143,504.07	\$3,487,871.66
300 Purchased Professional and Technical Services	\$1,011,000110	ψ1,100,00 1110	ψ1 10,00 1101	40 , 101, 101
322 Professional Educational Services – lus		9,152,957.85	1,082,262.45	10,235,220.30
323 Professional Educational Services – Other Educational Agencies		1,515,893.91	1,002,202.10	1,515,893.91
329 Professional Educational Services – Other		430,545.16		430,545.16
330 Other Professional Services		1,472,440.76	9,112.65	1,481,553.41
Total Purchased Professional and Technical Services		\$12,571,837.68	\$1,091,375.10	\$13,663,212.78
500 Other Purchased Services				
510 Student Transportation Services		391,255.62		391,255.62
561 Tuition To Other School Districts Within the State		84,298.09		84,298.09
562 Tuition To Pennsylvania Charter Schools	5,139,524.73	2,463,322.51		7,602,847.24
567 Tuition To Approved Private Schools (APS) and PA Chartered Schools for the Deaf and Blind		2,227,436.20 2,618.94		2,227,436.20 2,618.94
568 Tuition To Private Residential Rehabilitative Institutions (PRRI) [In-State] and Detention Centers 580 Travel		1,366.54		1,366.54
591 Services Purchased Locally		1,597.34		1,597.34
Total Other Purchased Services	\$5,139,524.73	\$5,171,895.24		\$10,311,419.97
600 Supplies				. , ,
610 General Supplies	4,011.45	5,973.00		9,984.45
640 Books and Periodicals	·	4,575.95		4,575.95
650 Supplies & Fees – Technology Related		7,959.40		7,959.40
Total Supplies	\$4,011.45	\$18,508.35		\$22,519.80
700 Property				
750 Equipment – Original and Additional		8,777.73		8,777.73
Total Property		\$8,777.73		\$8,777.73
800 Other Objects				
810 Dues and Fees		595.00		595.00
820 Claims and Judgments Against the LEA		98,558.16		98,558.16
Total Other Objects		\$99,153.16		\$99,153.16
Total 1200 Special Programs – Elementary / Secondary	\$10,224,671.66	\$21,382,220.00	\$1,519,014.20	\$33,125,905.86

Printed 2/9/2018 1:26:19 PM Page - 9 of 23

Genera	l Fund	(1	10))
--------	--------	----	-----	---

<u>Elementary</u>	<u>Secondary</u>	<u>Federal</u> <u>Total</u>
181,104.07	252,771.45	433,875.52
\$181,104.07	\$252,771.45	\$433,875.52
13,672.52	19,214.28	32,886.80
46,797.23	65,316.19	112,113.42
681.77	874.53	1,556.30
1,593.93	2,224.31	3,818.24
62,609.63	50,895.15	113,504.78
\$125,355.08	\$138,524.46	\$263,879.54
	580,369.64	580,369.64
	\$580,369.64	\$580,369.64
\$306,459.15	\$971,665.55	\$1,278,124.70
	181,104.07 \$181,104.07 13,672.52 46,797.23 681.77 1,593.93 62,609.63 \$125,355.08	181,104.07 252,771.45 \$181,104.07 \$252,771.45 13,672.52 19,214.28 46,797.23 65,316.19 681.77 874.53 1,593.93 2,224.31 62,609.63 50,895.15 \$125,355.08 \$138,524.46

Printed 2/9/2018 1:26:19 PM Page - 10 of 23

Genera	l Fund	(10)
--------	--------	------

1220 Sensory Support	<u>Elementary</u>	<u>Secondary</u>	<u>Federal</u>	<u>Total</u>
100 Personnel Services – Salaries				
100 Personnel Services – Salaries	98,233.00			98,233.00
Total Personnel Services – Salaries	\$98,233.00			\$98,233.00
200 Personnel Services – Employee Benefits				
220 Social Security Contributions	7,474.19			7,474.19
230 PSERS Retirement Contributions	25,383.47			25,383.47
250 Unemployment Compensation	290.23			290.23
260 Workers' Compensation	864.17			864.17
270 Group Insurance – Self-Insurance	20,656.34			20,656.34
Total Personnel Services – Employee Benefits	\$54,668.40			\$54,668.40
300 Purchased Professional and Technical Services				
322 Professional Educational Services – Ius		645,506.94	3,874.00	649,380.94
323 Professional Educational Services – Other Educational Agencies		27,165.25		27,165.25
330 Other Professional Services		564,383.74		564,383.74
Total Purchased Professional and Technical Services		\$1,237,055.93	\$3,874.00	\$1,240,929.93
500 Other Purchased Services				
580 Travel		203.95		203.95
Total Other Purchased Services		\$203.95		\$203.95
Total 1220 Sensory Support	\$152,901.40	\$1,237,259.88	\$3,874.00	\$1,394,035.28

Printed 2/9/2018 1:26:19 PM Page - 11 of 23

Genera	l Fund	(10)
--------	--------	------

1230 Emotional Support	<u>Elementary</u>	<u>Secondary</u>	<u>Federal</u>	<u>Total</u>
100 Personnel Services – Salaries				
100 Personnel Services – Salaries	208,039.00	152,871.82	284,135.03	645,045.85
Total Personnel Services – Salaries	\$208,039.00	\$152,871.82	\$284,135.03	\$645,045.85
200 Personnel Services – Employee Benefits				
220 Social Security Contributions	15,634.69	11,523.19	21,403.67	48,561.55
230 PSERS Retirement Contributions	53,757.20	39,502.16	73,420.26	166,679.62
250 Unemployment Compensation	1,174.05	637.09	543.11	2,354.25
260 Workers' Compensation	1,795.74	1,336.23	2,568.39	5,700.36
270 Group Insurance – Self-Insurance	88,655.47	22,733.21	45,568.64	156,957.32
Total Personnel Services – Employee Benefits	\$161,017.15	\$75,731.88	\$143,504.07	\$380,253.10
300 Purchased Professional and Technical Services				
322 Professional Educational Services – lus		2,845,296.11		2,845,296.11
Total Purchased Professional and Technical Services		\$2,845,296.11		\$2,845,296.11
500 Other Purchased Services				
591 Services Purchased Locally		1,597.34		1,597.34
Total Other Purchased Services		\$1,597.34		\$1,597.34
Total 1230 Emotional Support	\$369,056.15	\$3,075,497.15	\$427,639.10	\$3,872,192.40

Printed 2/9/2018 1:26:19 PM Page - 12 of 23

General Fund (10)				
1240 Academic Support	<u>Elementary</u>	<u>Secondary</u>	<u>Federal</u>	<u>Total</u>
100 <u>Personnel Services – Salaries</u>100 Personnel Services – Salaries	2,624,453.72	1,693,529.43		4,317,983.15
Total Personnel Services – Salaries	\$2,624,453.72	\$1,693,529.43		\$4,317,983.15
 200 Personnel Services – Employee Benefits 220 Social Security Contributions 230 PSERS Retirement Contributions 250 Unemployment Compensation 260 Workers' Compensation 270 Group Insurance – Self-Insurance Total Personnel Services – Employee Benefits 	197,664.16 674,781.60 11,654.65 22,961.43 650,865.13	127,125.56 430,840.47 8,549.28 14,460.76 582,577.08 \$1,163,553.15		324,789.72 1,105,622.07 20,203.93 37,422.19 1,233,442.21 \$2,721,480.12
300 Purchased Professional and Technical Services	ψ1,001,020i01	ψ1,100,000110		4 2,121,100112
322 Professional Educational Services – Ius 323 Professional Educational Services – Other Educational Agencies 329 Professional Educational Services – Other 330 Other Professional Services		1,402,838.09 1,488,728.66 379,433.21 280,531.31	9,112.65	1,402,838.09 1,488,728.66 379,433.21 289,643.96
Total Purchased Professional and Technical Services		\$3,551,531.27	\$9,112.65	\$3,560,643.92
500 Other Purchased Services 510 Student Transportation Services 580 Travel		391,255.62 1,162.59		391,255.62 1,162.59
Total Other Purchased Services		\$392,418.21		\$392,418.21
 600 <u>Supplies</u> 610 General Supplies 640 Books and Periodicals 650 Supplies & Fees – Technology Related 	4,011.45	5,973.00 4,575.95 7,959.40		9,984.45 4,575.95 7,959.40
Total Supplies	\$4,011.45	\$18,508.35		\$22,519.80
700 Property 750 Equipment – Original and Additional		4,814.29		4,814.29
Total Property		\$4,814.29		\$4,814.29
800 Other Objects810 Dues and Fees820 Claims and Judgments Against the LEA		595.00 98,558.16		595.00 98,558.16
Total Other Objects		\$99,153.16		\$99,153.16
Total 1240 Academic Support	\$4,186,392.14	\$6,923,507.86	\$9,112.65	\$11,119,012.65

Printed 2/9/2018 1:26:19 PM Page - 13 of 23

General Fund (10)				
1241 Learning Support – Public	<u>Elementary</u>	<u>Secondary</u>	<u>Federal</u>	<u>Total</u>
100 Personnel Services – Salaries				
100 Personnel Services – Salaries	2,441,187.39	1,525,847.26		3,967,034.65
Total Personnel Services – Salaries	\$2,441,187.39	\$1,525,847.26		\$3,967,034.65
200 Personnel Services – Employee Benefits				
220 Social Security Contributions	184,078.73	114,516.70		298,595.43
230 PSERS Retirement Contributions	627,425.63	387,511.52		1,014,937.15
250 Unemployment Compensation	11,249.79	8,020.34		19,270.13
260 Workers' Compensation	21,329.96	12,985.41		34,315.37
270 Group Insurance – Self-Insurance	596,438.48	537,200.62		1,133,639.10
Total Personnel Services – Employee Benefits	\$1,440,522.59	\$1,060,234.59		\$2,500,757.18
300 Purchased Professional and Technical Services				
322 Professional Educational Services – lus		1,402,838.09		1,402,838.09
323 Professional Educational Services – Other Educational Agencies		1,488,728.66		1,488,728.66
329 Professional Educational Services – Other 330 Other Professional Services		379,433.21 280,531.31	9,112.65	379,433.21
		· · · · · · · · · · · · · · · · · · ·	•	289,643.96
Total Purchased Professional and Technical Services		\$3,551,531.27	\$9,112.65	\$3,560,643.92
500 Other Purchased Services		000 457 00		000 457 00
510 Student Transportation Services		388,457.62		388,457.62
580 Travel		1,162.59		1,162.59
Total Other Purchased Services		\$389,620.21		\$389,620.21
600 <u>Supplies</u>				
610 General Supplies	3,219.73	3,363.11		6,582.84
640 Books and Periodicals		4,392.25		4,392.25
650 Supplies & Fees – Technology Related	• • • • • • • • • • • • • • • • • • • •	7,959.40		7,959.40
Total Supplies	\$3,219.73	\$15,714.76		\$18,934.49
700 Property				
750 Equipment – Original and Additional		4,814.29		4,814.29
Total Property		\$4,814.29		\$4,814.29
800 Other Objects				
820 Claims and Judgments Against the LEA		98,558.16		98,558.16
Total Other Objects		\$98,558.16		\$98,558.16
Total 1241 Learning Support – Public	\$3,884,929.71	\$6,646,320.54	\$9,112.65	\$10,540,362.90

Printed 2/9/2018 1:26:19 PM Page - 14 of 23

1243 Gifted Support	Elementary	<u>Secondary</u>	<u>Federal</u>	<u>Total</u>
100 Personnel Services – Salaries				
100 Personnel Services – Salaries	183,266.33	167,682.17		350,948.50
Total Personnel Services – Salaries	\$183,266.33	\$167,682.17		\$350,948.50
200 Personnel Services – Employee Benefits				
220 Social Security Contributions	13,585.43	12,608.86		26,194.29
230 PSERS Retirement Contributions	47,355.97	43,328.95		90,684.92
250 Unemployment Compensation	404.86	528.94		933.80
260 Workers' Compensation	1,631.47	1,475.35		3,106.82
270 Group Insurance – Self-Insurance	54,426.65	45,376.46		99,803.11
Total Personnel Services – Employee Benefits	\$117,404.38	\$103,318.56		\$220,722.94
500 Other Purchased Services				
510 Student Transportation Services		2,798.00		2,798.00
Total Other Purchased Services		\$2,798.00		\$2,798.00
600 Supplies				
610 General Supplies	791.72	2,609.89		3,401.61
640 Books and Periodicals		183.70		183.70
Total Supplies	\$791.72	\$2,793.59		\$3,585.31
800 Other Objects				
810 Dues and Fees		595.00		595.00
Total Other Objects		\$595.00		\$595.00
Total 1243 Gifted Support	\$301,462.43	\$277,187.32		\$578,649.75

Printed 2/9/2018 1:26:19 PM Page - 15 of 23

1270 Multi-Handicapped Support	Elementary	<u>Secondary</u>	<u>Federal</u>	<u>Total</u>
300 Purchased Professional and Technical Services				
322 Professional Educational Services – lus		1,128,708.47	1,078,388.45	2,207,096.92
329 Professional Educational Services – Other		51,111.95		51,111.95
330 Other Professional Services		575,543.46		575,543.46
Total Purchased Professional and Technical Services		\$1,755,363.88	\$1,078,388.45	\$2,833,752.33
700 Property				
750 Equipment – Original and Additional		3,963.44		3,963.44
Total Property		\$3,963.44		\$3,963.44
Total 1270 Multi-Handicapped Support		\$1,759,327.32	\$1,078,388.45	\$2,837,715.77

Printed 2/9/2018 1:26:19 PM Page - 16 of 23

General	Fund	(1	O)	١
---------	------	----	----	---

1290 Special Programs - Other Support	<u>Elementary</u>	<u>Secondary</u>	<u>Federal</u>	<u>Total</u>
100 Personnel Services – Salaries				
100 Personnel Services – Salaries	25,242.23	12,571.01		37,813.24
Total Personnel Services – Salaries	\$25,242.23	\$12,571.01		\$37,813.24
200 Personnel Services – Employee Benefits				
220 Social Security Contributions	1,701.74	921.47		2,623.21
230 PSERS Retirement Contributions	6,522.53	3,248.36		9,770.89
250 Unemployment Compensation	155.34	76.30		231.64
260 Workers' Compensation	222.02	110.62		332.64
270 Group Insurance – Self-Insurance	36,494.23	18,137.89		54,632.12
Total Personnel Services – Employee Benefits	\$45,095.86	\$22,494.64		\$67,590.50
300 Purchased Professional and Technical Services				
322 Professional Educational Services – lus		2,550,238.60		2,550,238.60
330 Other Professional Services		51,982.25		51,982.25
Total Purchased Professional and Technical Services		\$2,602,220.85		\$2,602,220.85
500 Other Purchased Services				
561 Tuition To Other School Districts Within the State		84,298.09		84,298.09
562 Tuition To Pennsylvania Charter Schools	5,139,524.73	2,463,322.51		7,602,847.24
567 Tuition To Approved Private Schools (APS) and PA Chartered Schools for the Deaf and Blind		2,227,436.20		2,227,436.20
568 Tuition To Private Residential Rehabilitative Institutions (PRRI) [In-State] and Detention Centers		2,618.94		2,618.94
Total Other Purchased Services	\$5,139,524.73	\$4,777,675.74		\$9,917,200.47
Total 1290 Special Programs - Other Support	\$5,209,862.82	\$7,414,962.24	\$	12,624,825.06

Printed 2/9/2018 1:26:19 PM Page - 17 of 23

1300 Vocational Education	<u>Elementary</u> <u>Secondary</u>	<u>Federal</u> <u>Total</u>
100 Personnel Services – Salaries		
100 Personnel Services – Salaries	503,784.74	503,784.74
Total Personnel Services – Salaries	\$503,784.74	\$503,784.74
 200 Personnel Services – Employee Benefits 220 Social Security Contributions 230 PSERS Retirement Contributions 250 Unemployment Compensation 260 Workers' Compensation 	38,201.14 127,989.55 1,643.91 4,430.20	38,201.14 127,989.55 1,643.91 4,430.20
270 Group Insurance – Self-Insurance	123,079.85	123,079.85
Total Personnel Services – Employee Benefits	\$295,344.65	\$295,344.65
400 Purchased Property Services 430 Repairs and Maintenance Services Total Purchased Property Services	2,426.56 \$2,426.5 6	2,426.56 \$2,426.56
500 Other Purchased Services 564 Tuition To Career and Technology Centers Total Other Purchased Services	2,600,984.00 \$2,600,984.00	2,600,984.00 \$2,600,984.00
600 Supplies 610 General Supplies 640 Books and Periodicals 650 Supplies & Fees – Technology Related	19,975.92 163.61 1,539.87	19,975.92 163.61 1,539.87
Total Supplies	\$21,679.40	\$21,679.40
700 Property 750 Equipment – Original and Additional 760 Equipment – Replacement	467.08 788.24	467.08 788.24
Total Property	\$1,255.32	\$1,255.32
Total 1300 Vocational Education	\$3,425,474.67	\$3,425,474.67

Printed 2/9/2018 1:26:19 PM Page - 18 of 23

General	Fund	(10))
---------	------	------	---

Elementary	<u>Secondary</u>	<u>Federal</u>	<u>Total</u>
7,495.19	147,968.49	1	55,463.68
\$7,495.19	\$147,968.49	\$1	55,463.68
569.13	11,097.41		11,666.54
1,936.76	37,825.66		39,762.42
2.45	522.31		524.76
67.73	1,296.73		1,364.46
	43,333.55		43,333.55
\$2,576.07	\$94,075.66	\$	96,651.73
	2,751.60		2,751.60
	\$2,751.60		\$2,751.60
\$10,071.26	\$244,795.75	\$2	54,867.01
	7,495.19 \$7,495.19 569.13 1,936.76 2.45 67.73 \$2,576.07	7,495.19 147,968.49 \$7,495.19 \$147,968.49 569.13 11,097.41 1,936.76 37,825.66 2.45 522.31 67.73 1,296.73 43,333.55 \$2,576.07 \$94,075.66 2,751.60 \$2,751.60	7,495.19 147,968.49 1 \$7,495.19 \$147,968.49 \$1 569.13 11,097.41 1,936.76 37,825.66 2.45 522.31 67.73 1,296.73 43,333.55 \$2,576.07 \$94,075.66 \$\$ 2,751.60 \$2,751.60

Printed 2/9/2018 1:26:19 PM Page - 19 of 23

1420 Summer School	<u>Elementary</u>	<u>Secondary</u>	<u>Federal</u>	<u>Total</u>
100 Personnel Services – Salaries100 Personnel Services – Salaries	4,174.51	8,282.99		12,457.50
Total Personnel Services – Salaries	\$4,174.51	\$8,282.99		\$12,457.50
200 Personnel Services – Employee Benefits				
220 Social Security Contributions	319.36	633.67		953.03
230 PSERS Retirement Contributions	1,078.69	2,140.32		3,219.01
260 Workers' Compensation	37.73	74.87		112.60
Total Personnel Services – Employee Benefits	\$1,435.78	\$2,848.86		\$4,284.64
Total 1420 Summer School	\$5,610.29	\$11,131.85		\$16,742.14

Printed 2/9/2018 1:26:19 PM Page - 20 of 23

1430 Homebound Instruction	Elementary	<u>Secondary</u>	<u>Federal</u>	<u>Total</u>
100 Personnel Services – Salaries				
100 Personnel Services – Salaries	3,320.68	19,746.32		23,067.00
Total Personnel Services – Salaries	\$3,320.68	\$19,746.32		\$23,067.00
200 Personnel Services – Employee Benefits				
220 Social Security Contributions	249.77	1,495.85		1,745.62
230 PSERS Retirement Contributions	858.07	4,693.15		5,551.22
250 Unemployment Compensation	2.45	18.10		20.55
260 Workers' Compensation	30.00	178.44		208.44
Total Personnel Services – Employee Benefits	\$1,140.29	\$6,385.54		\$7,525.83
Total 1430 Homebound Instruction	\$4,460.97	\$26,131.86		\$30,592.83

Printed 2/9/2018 1:26:19 PM Page - 21 of 23

Genera	l Fund	(10)
--------	--------	------

1440 Alternative Regular Education Programs	Elementary	<u>Secondary</u>	<u>Federal</u>	<u>Total</u>
100 Personnel Services – Salaries				
100 Personnel Services – Salaries		119,939.18		119,939.18
Total Personnel Services – Salaries		\$119,939.18		\$119,939.18
200 Personnel Services – Employee Benefits				
220 Social Security Contributions		8,967.89		8,967.89
230 PSERS Retirement Contributions		30,992.19		30,992.19
250 Unemployment Compensation		504.21		504.21
260 Workers' Compensation		1,043.42		1,043.42
270 Group Insurance – Self-Insurance		43,333.55		43,333.55
Total Personnel Services – Employee Benefits		\$84,841.26		\$84,841.26
400 Purchased Property Services				
440 Rentals		2,751.60		2,751.60
Total Purchased Property Services		\$2,751.60		\$2,751.60
Total 1440 Alternative Regular Education Programs		\$207,532.04		\$207,532.04

Printed 2/9/2018 1:26:19 PM Page - 22 of 23

1442 Alternative Education Programs	<u>Elementary</u>	<u>Secondary</u>	<u>Federal</u>	<u>Total</u>
100 Personnel Services – Salaries				
100 Personnel Services – Salaries		119,939.18		119,939.18
Total Personnel Services – Salaries		\$119,939.18		\$119,939.18
200 Personnel Services – Employee Benefits				
220 Social Security Contributions		8,967.89		8,967.89
230 PSERS Retirement Contributions		30,992.19		30,992.19
250 Unemployment Compensation		504.21		504.21
260 Workers' Compensation		1,043.42		1,043.42
270 Group Insurance – Self-Insurance		43,333.55		43,333.55
Total Personnel Services – Employee Benefits		\$84,841.26		\$84,841.26
400 Purchased Property Services				
440 Rentals		2,751.60		2,751.60
Total Purchased Property Services		\$2,751.60		\$2,751.60
Total 1442 Alternative Education Programs		\$207,532.04		\$207,532.04

Printed 2/9/2018 1:26:19 PM Page - 23 of 23

1500 Nonpublic School Programs	Elementary	<u>Secondary</u>	<u>Federal</u>	<u>Total</u>
300 Purchased Professional and Technical Services				
324 Professional Educational Services – Employee Training and Development Services			24,390.07	24,390.07
Total Purchased Professional and Technical Services			\$24,390.07	\$24,390.07
Total 1500 Nonpublic School Programs			\$24,390.07	\$24,390.07

Page 61

Page - 1 of 49

12.041.484.48

\$12,041,484.48

887,995.76

45.571.68

5,216.89

90,006.07

2,441,881.80

608.513.24

76,882.62

23,285.72

\$3,245,786.34

139,012.17

254,525.02

475,509.22

\$2,476,416.50

8,908,428.77

23,612.27

135,202.00

17,463.00

79,447.00

19,997.00

295,420.73

3,716.26

1,044.92

7.133.92

49,973.23

\$9,541,599.10

703,356.84

432,662.81

7,878.69

10.00

150.00

9,934.38

1,597,435.71

105,619.40

3,860,035.49

\$7,951,604.27

3,052,381.94

Total

LEA: 124151902 Coatesville Area SD

Printed 2/9/2018 1:26:23 PM

General Fund (10)

2000 Support Services

100 Personnel Services – Salaries

100 Personnel Services - Salaries Total Personnel Services - Salaries

200 Personnel Services - Employee Benefits

220 Social Security Contributions 230 PSERS Retirement Contributions

250 Unemployment Compensation 260 Workers' Compensation

270 Group Insurance - Self-Insurance **Total Personnel Services - Employee Benefits**

300 Purchased Professional and Technical Services

322 Professional Educational Services - lus 324 Professional Educational Services – Employee Training and Development Services

330 Other Professional Services 340 Technical Services 350 Security / Safety Services

390 Other Purchased Professional and Technical Services

Total Purchased Professional and Technical Services 400 Purchased Property Services

420 Utility Services 430 Repairs and Maintenance Services

440 Rentals 460 Extermination Services

Total Purchased Property Services

410 Cleaning Services

500 Other Purchased Services 513 Contracted Carriers

520 Insurance - General

521 Fire Insurance 522 Automotive Liability Insurance

516 Student Transportation Services From the IU

519 Student Transportation Services From Other Sources

523 General Property and Liability Insurance 529 Other Insurance

530 Communications 541 Advertising Related to Federal Grant Awards 549 Other Advertising/Public Relations

580 Travel 595 IU Payments By Withholding

Total Other Purchased Services 600 Supplies

610 General Supplies

620 Energy

630 Food

2015-2016 PDE-2057 Annual Financial Report - 06/30/2016 Fiscal Year End	Detail of Governmental Fund Expenditures and Other Financing Uses - (EXP)
LEA: 124151902 Coatesville Area SD	
Printed 2/9/2018 1:26:23 PM	Page - 2 of 49
General Fund (10)	
2000 Support Services	<u>Total</u>
600 Supplies	
640 Books and Periodicals	322,747.47
650 Supplies & Fees – Technology Related	22,679.52
Total Supplies	\$1,489,325.33
700 Property	
750 Equipment – Original and Additional	36,314.61
760 Equipment – Replacement	585,074.96
Total Property	\$621,389.57
800 Other Objects	

432,861.18

\$433,671.41

\$37,801,277.00

810.23

810 Dues and Fees

Total 2000 Support Services

Total Other Objects

890 Miscellaneous Expenditures

Printed 2/9/2018 1:26:23 PM Page - 3 of 49

2100 Support Services – Students	<u>Elementary</u>	<u>Secondary</u>	<u>Federal</u>	<u>Total</u>
100 Personnel Services – Salaries				
100 Personnel Services – Salaries	928,624.08	1,131,839.21		2,362,522.97
Total Personnel Services – Salaries	\$928,624.08	\$1,131,839.21		\$2,362,522.97
200 Personnel Services – Employee Benefits				
220 Social Security Contributions	69,583.55	85,496.75		178,009.11
230 PSERS Retirement Contributions	237,072.06	288,592.90		600,211.74
250 Unemployment Compensation	3,532.61	3,514.64		8,266.94
260 Workers' Compensation	8,167.59	9,978.07		20,797.91
270 Group Insurance – Self-Insurance	276,037.18	339,298.22		691,276.14
Total Personnel Services – Employee Benefits	\$594,392.99	\$726,880.58		\$1,498,561.84
300 Purchased Professional and Technical Services				
330 Other Professional Services		441,180.70		441,180.70
Total Purchased Professional and Technical Services		\$441,180.70		\$441,180.70
500 Other Purchased Services				
580 Travel				1,767.30
Total Other Purchased Services				\$1,767.30
600 Supplies				
610 General Supplies	950.15	61,659.33		63,227.32
630 Food		113.10		113.10
640 Books and Periodicals				708.00
650 Supplies & Fees – Technology Related		10,200.00		10,200.00
Total Supplies	\$950.15	\$71,972.43		\$74,248.42
800 Other Objects				
810 Dues and Fees	50.27	99.75		210.02
Total Other Objects	\$50.27	\$99.75		\$210.02
Total 2100 Support Services – Students	\$1,524,017.49	\$2,371,972.67		\$4,378,491.25

Printed 2/9/2018 1:26:23 PM Page - 4 of 49

2110 Supervision of Student Services	Elementary	<u>Secondary</u>	<u>Federal</u>	<u>Total</u>
100 Personnel Services – Salaries100 Personnel Services – Salaries		3,839.68		3,839.68
Total Personnel Services – Salaries		\$3,839.68		\$3,839.68
200 Personnel Services – Employee Benefits				
220 Social Security Contributions		289.13		289.13
230 PSERS Retirement Contributions		457.93		457.93
260 Workers' Compensation		34.71		34.71
270 Group Insurance – Self-Insurance		1,966.79		1,966.79
Total Personnel Services – Employee Benefits		\$2,748.56		\$2,748.56
Total 2110 Supervision of Student Services		\$6,588.24		\$6,588.24

Printed 2/9/2018 1:26:23 PM Page - 5 of 49

2111 Supervision of Student Services – Head of Component	Elementary	<u>Secondary</u>	<u>Federal</u>	<u>Total</u>
100 Personnel Services – Salaries				
100 Personnel Services – Salaries		3,839.68		3,839.68
Total Personnel Services – Salaries		\$3,839.68		\$3,839.68
200 Personnel Services – Employee Benefits				
220 Social Security Contributions		289.13		289.13
230 PSERS Retirement Contributions		457.93		457.93
260 Workers' Compensation		34.71		34.71
270 Group Insurance – Self-Insurance		1,966.79		1,966.79
Total Personnel Services – Employee Benefits		\$2,748.56		\$2,748.56
Total 2111 Supervision of Student Services – Head of Component		\$6,588.24		\$6,588.24

Printed 2/9/2018 1:26:23 PM Page - 6 of 49

General	Fund	(10)	
---------	------	------	--

2120 Guidance Services	<u>Elementary</u>	<u>Secondary</u>	<u>Federal</u> <u>Total</u>
100 Personnel Services – Salaries			
100 Personnel Services – Salaries	660,750.83	1,086,131.22	1,746,882.05
Total Personnel Services – Salaries	\$660,750.83	\$1,086,131.22	\$1,746,882.05
200 Personnel Services – Employee Benefits			
220 Social Security Contributions	49,357.19	82,029.69	131,386.88
230 PSERS Retirement Contributions	170,738.24	280,250.55	450,988.79
250 Unemployment Compensation	2,152.60	3,181.51	5,334.11
260 Workers' Compensation	5,825.37	9,588.46	15,413.83
270 Group Insurance – Self-Insurance	181,314.83	310,827.60	492,142.43
Total Personnel Services – Employee Benefits	\$409,388.23	\$685,877.81	\$1,095,266.04
600 Supplies			
610 General Supplies	950.15	259.77	1,209.92
630 Food		113.10	113.10
650 Supplies & Fees – Technology Related		10,200.00	10,200.00
Total Supplies	\$950.15	\$10,572.87	\$11,523.02
800 Other Objects			
810 Dues and Fees	50.27	99.75	150.02
Total Other Objects	\$50.27	\$99.75	\$150.02
Total 2120 Guidance Services	\$1,071,139.48	\$1,782,681.65	\$2,853,821.13

Printed 2/9/2018 1:26:23 PM Page - 7 of 49

Genera	Fund	(10)
--------	------	------

2130 Attendance Services	Elementary	<u>Secondary</u>	<u>Federal</u>	<u>Total</u>
100 Personnel Services – Salaries				
100 Personnel Services – Salaries				261,042.93
Total Personnel Services – Salaries				\$261,042.93
200 Personnel Services – Employee Benefits				
220 Social Security Contributions				19,803.11
230 PSERS Retirement Contributions				65,008.21
250 Unemployment Compensation				1,023.88
260 Workers' Compensation				2,294.79
270 Group Insurance – Self-Insurance				68,807.78
Total Personnel Services – Employee Benefits				\$156,937.77
500 Other Purchased Services				
580 Travel				1,767.30
Total Other Purchased Services				\$1,767.30
600 Supplies				
610 General Supplies				345.27
640 Books and Periodicals				708.00
Total Supplies				\$1,053.27
Total 2130 Attendance Services				\$420,801.27

Printed 2/9/2018 1:26:23 PM Page - 8 of 49

Genera	l Fund	(1	10))
--------	--------	----	-----	---

2140 Psychological Services	Elementary	<u>Secondary</u>	<u>Federal</u> <u>Total</u>
100 Personnel Services – Salaries			
100 Personnel Services – Salaries	267,873.25	41,868.31	309,741.56
Total Personnel Services – Salaries	\$267,873.25	\$41,868.31	\$309,741.56
200 Personnel Services – Employee Benefits			
220 Social Security Contributions	20,226.36	3,177.93	23,404.29
230 PSERS Retirement Contributions	66,333.82	7,884.42	74,218.24
250 Unemployment Compensation	1,380.01	333.13	1,713.14
260 Workers' Compensation	2,342.22	354.90	2,697.12
270 Group Insurance – Self-Insurance	94,722.35	26,503.83	121,226.18
Total Personnel Services – Employee Benefits	\$185,004.76	\$38,254.21	\$223,258.97
300 Purchased Professional and Technical Services			
330 Other Professional Services		441,180.70	441,180.70
Total Purchased Professional and Technical Services		\$441,180.70	\$441,180.70
600 Supplies			
610 General Supplies		61,399.56	61,399.56
Total Supplies		\$61,399.56	\$61,399.56
Total 2140 Psychological Services	\$452,878.01	\$582,702.78	\$1,035,580.79

Printed 2/9/2018 1:26:23 PM Page - 9 of 49

2170 Student Accounting Services	Elementary	<u>Secondary</u>	<u>Federal</u>	<u>Total</u>
100 Personnel Services – Salaries		-		
100 Personnel Services – Salaries				41,016.75
Total Personnel Services – Salaries				\$41,016.75
200 Personnel Services – Employee Benefits				
220 Social Security Contributions				3,125.70
230 PSERS Retirement Contributions				9,538.57
250 Unemployment Compensation				195.81
260 Workers' Compensation				357.46
270 Group Insurance – Self-Insurance				7,132.96
Total Personnel Services – Employee Benefits				\$20,350.50
600 Supplies				
610 General Supplies				272.57
Total Supplies				\$272.57
800 Other Objects				
810 Dues and Fees				60.00
Total Other Objects				\$60.00
Total 2170 Student Accounting Services				\$61,699.82

303,664.98

\$352,914.29

\$7,873.42

12,418.10

5,175.00

LEA: 124151902 Coatesville Area SD

640 Books and Periodicals

Total Supplies

800 Other Objects

810 Dues and Fees

650 Supplies & Fees - Technology Related

Printed 2/9/2018 1:26:23 PM Page - 10 of 49

General Fund (10)				
2200 Support Services – Instructional Staff	Elementary	<u>Secondary</u>	<u>Federal</u>	<u>Total</u>
100 Personnel Services – Salaries				
100 Personnel Services – Salaries	262,022.01	821,143.61	118,873.47	1,202,039.09
Total Personnel Services – Salaries	\$262,022.01	\$821,143.61	\$118,873.47	\$1,202,039.09
200 Personnel Services – Employee Benefits				
220 Social Security Contributions	19,840.22	58,489.74	8,870.97	87,200.93
230 PSERS Retirement Contributions	67,663.31	219,812.55	30,578.06	318,053.92
250 Unemployment Compensation	1,275.04	4,293.91	119.84	5,688.79
260 Workers' Compensation	2,260.87	7,090.99	1,055.38	10,407.24
270 Group Insurance – Self-Insurance	93,565.07	330,684.23	21,233.03	445,482.33
Total Personnel Services – Employee Benefits	\$184,604.51	\$620,371.42	\$61,857.28	\$866,833.21
300 Purchased Professional and Technical Services				
322 Professional Educational Services – lus			4,929.61	4,929.61
324 Professional Educational Services – Employee Training and Development Services			71,091.87	71,091.87
330 Other Professional Services		7,300.00		7,300.00
390 Other Purchased Professional and Technical Services			4,643.05	4,643.05
Total Purchased Professional and Technical Services		\$7,300.00	\$80,664.53	\$87,964.53
500 Other Purchased Services				
580 Travel		4,498.03		4,498.03
Total Other Purchased Services		\$4,498.03		\$4,498.03
600 Supplies				
610 General Supplies	28,215.51	742.28	7,873.42	36,831.21

Total Other Objects		\$5,175.00		\$5,175.00
Total 2200 Support Services – Instructional Staff	\$493,283.71	\$1,756,871.74	\$269,268.70	\$2,519,424.15

7,677.22

10,764.46

\$46,657.19

295,987.76

\$298,383.68

1,653.64

5,175.00

Printed 2/9/2018 1:26:23 PM Page - 11 of 49

2240 Computer-Assisted Instruction Support Services	<u>Elementary</u>	<u>Secondary</u>	<u>Federal</u>	<u>Total</u>
100 Personnel Services – Salaries				
100 Personnel Services – Salaries	8,127.25	426,766.62		434,893.87
Total Personnel Services – Salaries	\$8,127.25	\$426,766.62		\$434,893.87
200 Personnel Services – Employee Benefits				
220 Social Security Contributions	603.29	31,932.07		32,535.36
230 PSERS Retirement Contributions	2,100.08	122,529.49		124,629.57
250 Unemployment Compensation	419.17	1,937.79		2,356.96
260 Workers' Compensation	26.95	3,719.02		3,745.97
270 Group Insurance – Self-Insurance	37,108.32	167,801.16		204,909.48
Total Personnel Services – Employee Benefits	\$40,257.81	\$327,919.53		\$368,177.34
Total 2240 Computer-Assisted Instruction Support Services	\$48,385.06	\$754,686.15		\$803,071.21

Printed 2/9/2018 1:26:23 PM Page - 12 of 49

Genera	l Fund	(1	10))
--------	--------	----	-----	---

2250 School Library Services	<u>Elementary</u>	<u>Secondary</u>	<u>Federal</u> <u>Total</u>
100 Personnel Services – Salaries			
100 Personnel Services – Salaries	253,894.76	96,199.60	350,094.36
Total Personnel Services – Salaries	\$253,894.76	\$96,199.60	\$350,094.36
200 Personnel Services – Employee Benefits			
220 Social Security Contributions	19,236.93	6,986.63	26,223.56
230 PSERS Retirement Contributions	65,563.23	24,513.42	90,076.65
250 Unemployment Compensation	855.87	466.51	1,322.38
260 Workers' Compensation	2,233.92	851.70	3,085.62
270 Group Insurance – Self-Insurance	56,456.75	64,760.89	121,217.64
Total Personnel Services – Employee Benefits	\$144,346.70	\$97,579.15	\$241,925.85
600 Supplies			
610 General Supplies	449.18	742.28	1,191.46
640 Books and Periodicals	7,677.22	2,009.71	9,686.93
650 Supplies & Fees – Technology Related	10,764.46	1,653.64	12,418.10
Total Supplies	\$18,890.86	\$4,405.63	\$23,296.49
800 Other Objects			
810 Dues and Fees		5,175.00	5,175.00
Total Other Objects		\$5,175.00	\$5,175.00
Total 2250 School Library Services	\$417,132.32	\$203,359.38	\$620,491.70

Printed 2/9/2018 1:26:23 PM Page - 13 of 49

Genera	l Fund	(1	10))
--------	--------	----	-----	---

2260 Instruction and Curriculum Development Services	<u>Elementary</u>	<u>Secondary</u>	<u>Federal</u>	<u>Total</u>
100 Personnel Services – Salaries				
100 Personnel Services – Salaries		298,177.39	54,269.97	352,447.36
Total Personnel Services – Salaries		\$298,177.39	\$54,269.97	\$352,447.36
200 Personnel Services – Employee Benefits				
220 Social Security Contributions		19,571.04	3,965.44	23,536.48
230 PSERS Retirement Contributions		72,769.64	13,884.52	86,654.16
250 Unemployment Compensation		1,648.16	75.99	1,724.15
260 Workers' Compensation		2,527.76	490.54	3,018.30
270 Group Insurance – Self-Insurance		98,122.18	21,233.03	119,355.21
Total Personnel Services – Employee Benefits		\$194,638.78	\$39,649.52	\$234,288.30
300 Purchased Professional and Technical Services				
330 Other Professional Services		7,300.00		7,300.00
Total Purchased Professional and Technical Services		\$7,300.00		\$7,300.00
500 Other Purchased Services				
580 Travel		4,498.03		4,498.03
Total Other Purchased Services		\$4,498.03		\$4,498.03
600 Supplies				
610 General Supplies	27,766.33			27,766.33
640 Books and Periodicals		293,978.05		293,978.05
Total Supplies	\$27,766.33	\$293,978.05		\$321,744.38
Total 2260 Instruction and Curriculum Development Services	\$27,766.33	\$798,592.25	\$93,919.49	\$920,278.07

Printed 2/9/2018 1:26:23 PM Page - 14 of 49

General	Fund	(10)	١
---------	------	------	---

2270 Instructional Staff Professional Development Services	<u>Elementary</u>	<u>Secondary</u>	<u>Federal</u>	<u>Total</u>
100 Personnel Services - Salaries				
100 Personnel Services – Salaries			64,603.50	64,603.50
Total Personnel Services – Salaries			\$64,603.50	\$64,603.50
200 Personnel Services – Employee Benefits				
220 Social Security Contributions			4,905.53	4,905.53
230 PSERS Retirement Contributions			16,693.54	16,693.54
250 Unemployment Compensation		241.45	43.85	285.30
260 Workers' Compensation		(7.49)	564.84	557.35
Total Personnel Services – Employee Benefits		\$233.96	\$22,207.76	\$22,441.72
300 Purchased Professional and Technical Services				
322 Professional Educational Services – lus			4,929.61	4,929.61
324 Professional Educational Services – Employee Training and Development Services			71,091.87	71,091.87
390 Other Purchased Professional and Technical Services			4,643.05	4,643.05
Total Purchased Professional and Technical Services			\$80,664.53	\$80,664.53
600 Supplies				
610 General Supplies			7,873.42	7,873.42
Total Supplies			\$7,873.42	\$7,873.42
Total 2270 Instructional Staff Professional Development Services		\$233.96	\$175,349.21	\$175,583.17

Printed 2/9/2018 1:26:23 PM Page - 15 of 49

General Fund (10)			
2300 Support Services – Administration	<u>Elementary</u>	<u>Secondary</u>	<u>Federal</u> <u>Total</u>
100 Personnel Services – Salaries			
100 Personnel Services – Salaries	1,464,417.14	1,654,928.87	3,707,887.21
Total Personnel Services – Salaries	\$1,464,417.14	\$1,654,928.87	\$3,707,887.21
200 Personnel Services – Employee Benefits 220 Social Security Contributions 230 PSERS Retirement Contributions 250 Unemployment Compensation 260 Workers' Compensation 270 Group Insurance – Self-Insurance	109,085.21 363,112.76 4,828.26 12,892.08 301,975.60	122,132.16 405,848.45 5,342.51 14,576.94 407,348.60	269,874.27 919,415.06 11,840.52 32,669.70 822,173.47
Total Personnel Services – Employee Benefits	\$791,893.91	\$955,248.66	\$2,055,973.02
 300 <u>Purchased Professional and Technical Services</u> 324 Professional Educational Services – Employee Training and Development Services 330 Other Professional Services 	95,459.12	215,622.54	329.00 1,344,415.41
Total Purchased Professional and Technical Services	\$95,459.12	\$215,622.54	\$1,344,744.41
400 Purchased Property Services 440 Rentals			2,355.57
Total Purchased Property Services			\$2,355.57
 500 Other Purchased Services 520 Insurance – General 530 Communications 549 Other Advertising/Public Relations 580 Travel 	434.52		150.00 6,917.46 1,044.92 605.53
Total Other Purchased Services	\$434.52		\$8,717.91
600 Supplies 610 General Supplies 630 Food 640 Books and Periodicals	3,249.63 343.53 143.69	7,543.64 2,246.62 17,325.11	48,798.45 7,764.39 17,497.50
Total Supplies	\$3,736.85	\$27,115.37	\$74,060.34
700 Property 750 Equipment – Original and Additional Total Property	1,080.02 \$1,080.02	5,515.27 \$5,515.27	6,595.29 \$6,595.29
800 Other Objects 810 Dues and Fees 890 Miscellaneous Expenditures	2,522.80 810.23	2,447.24	420,717.92 810.23
Total Other Objects	\$3,333.03	\$2,447.24	\$421,528.15
Total 2300 Support Services – Administration	\$2,360,354.59	\$2,860,877.95	\$7,621,861.90

Printed 2/9/2018 1:26:23 PM Page - 16 of 49

General	Fund	(10)
---------	------	------

2310 Board Services	<u>Elementary</u>	<u>Secondary</u>	<u>Federal</u>	<u>Total</u>
100 Personnel Services – Salaries				
100 Personnel Services – Salaries				63,967.10
Total Personnel Services – Salaries				\$63,967.10
200 Personnel Services – Employee Benefits				
220 Social Security Contributions				4,830.90
230 PSERS Retirement Contributions				16,371.48
250 Unemployment Compensation				76.01
260 Workers' Compensation				578.16
270 Group Insurance – Self-Insurance				18,844.65
Total Personnel Services – Employee Benefits				\$40,701.20
300 Purchased Professional and Technical Services				
330 Other Professional Services				84,689.07
Total Purchased Professional and Technical Services				\$84,689.07
500 Other Purchased Services				
520 Insurance – General				150.00
549 Other Advertising/Public Relations				1,044.92
580 Travel				159.77
Total Other Purchased Services				\$1,354.69
600 Supplies				
610 General Supplies				962.47
630 Food				1,924.65
Total Supplies				\$2,887.12
800 Other Objects				
810 Dues and Fees				33,143.00
Total Other Objects				\$33,143.00
Total 2310 Board Services				\$226,742.18

Printed 2/9/2018 1:26:23 PM Page - 17 of 49

2330 Tax Assessment and Collection Services	Elementary	<u>Secondary</u>	<u>Federal</u>	<u>Total</u>
300 Purchased Professional and Technical Services 330 Other Professional Services				103,844.78
Total Purchased Professional and Technical Services				\$103,844.78
500 Other Purchased Services 530 Communications Total Other Purchased Services				6,917.46 \$6,917.46
800 Other Objects 810 Dues and Fees				381,439.88
Total Other Objects				\$381,439.88
Total 2330 Tax Assessment and Collection Services				\$492,202.12

Printed 2/9/2018 1:26:23 PM Page - 18 of 49

General	Fund	(10)	١
---------	------	------	---

2350 Legal and Accounting Services	Elementary	<u>Secondary</u>	<u>Federal</u>	<u>Total</u>
100 Personnel Services – Salaries				
100 Personnel Services – Salaries				115,596.60
Total Personnel Services – Salaries				\$115,596.60
200 Personnel Services – Employee Benefits				
220 Social Security Contributions				8,816.65
230 PSERS Retirement Contributions				29,000.57
250 Unemployment Compensation				205.85
260 Workers' Compensation				1,045.07
270 Group Insurance – Self-Insurance				14,084.20
Total Personnel Services – Employee Benefits				\$53,152.34
300 Purchased Professional and Technical Services				
324 Professional Educational Services – Employee Training and Development Services				329.00
330 Other Professional Services				785,476.55
Total Purchased Professional and Technical Services				\$785,805.55
500 Other Purchased Services				
580 Travel				11.24
Total Other Purchased Services				\$11.24
600 Supplies				
610 General Supplies				5,178.87
Total Supplies				\$5,178.87
800 Other Objects				
810 Dues and Fees				1,165.00
Total Other Objects				\$1,165.00
Total 2350 Legal and Accounting Services				\$960,909.60

Printed 2/9/2018 1:26:23 PM Page - 19 of 49

General Fu	ınd (10)	
------------	----------	--

2360 Office of the Superintendent / Executive Director Services	<u>Elementary</u>	<u>Secondary</u>	<u>Federal</u>	<u>Total</u>
100 Personnel Services – Salaries				
100 Personnel Services – Salaries				370,344.59
Total Personnel Services – Salaries				\$370,344.59
200 Personnel Services – Employee Benefits				
220 Social Security Contributions				22,280.98
230 PSERS Retirement Contributions				95,637.56
250 Unemployment Compensation				892.50
260 Workers' Compensation				3,281.39
270 Group Insurance – Self-Insurance				67,126.29
Total Personnel Services – Employee Benefits				\$189,218.72
300 Purchased Professional and Technical Services				
330 Other Professional Services				59,323.35
Total Purchased Professional and Technical Services				\$59,323.35
400 Purchased Property Services				
440 Rentals				2,355.57
Total Purchased Property Services				\$2,355.57
600 <u>Supplies</u>				
610 General Supplies				31,863.84
630 Food				3,249.59
640 Books and Periodicals				28.70
Total Supplies				\$35,142.13
Total 2360 Office of the Superintendent / Executive Director Services				\$656,384.36

Printed 2/9/2018 1:26:23 PM Page - 20 of 49

General	Funa	(10

Total Personnel Services – Salaries 200 Personnel Services – Employee Benefits 220 Social Security Contributions 230 PSERS Retirement Contributions 250 Unemployment Compensation 260 Workers' Compensation	1,464,417.14 \$1,464,417.14 109,085.21 363,112.76 4,828.26 12,892.08 301,975.60	1,654,928.87 \$1,654,928.87 122,132.16 405,848.45 5,342.51 14,576.94	3,119,346.01 \$3,119,346.01 231,217.37 768,961.21 10,170.77
Total Personnel Services – Salaries 200 Personnel Services – Employee Benefits 220 Social Security Contributions 230 PSERS Retirement Contributions 250 Unemployment Compensation 260 Workers' Compensation	\$1,464,417.14 109,085.21 363,112.76 4,828.26 12,892.08	\$1,654,928.87 122,132.16 405,848.45 5,342.51 14,576.94	\$3,119,346.01 231,217.37 768,961.21
200 Personnel Services – Employee Benefits 220 Social Security Contributions 230 PSERS Retirement Contributions 250 Unemployment Compensation 260 Workers' Compensation	109,085.21 363,112.76 4,828.26 12,892.08	122,132.16 405,848.45 5,342.51 14,576.94	231,217.37 768,961.21
220 Social Security Contributions 230 PSERS Retirement Contributions 250 Unemployment Compensation 260 Workers' Compensation	363,112.76 4,828.26 12,892.08	405,848.45 5,342.51 14,576.94	768,961.21
230 PSERS Retirement Contributions 250 Unemployment Compensation 260 Workers' Compensation	363,112.76 4,828.26 12,892.08	405,848.45 5,342.51 14,576.94	768,961.21
250 Unemployment Compensation260 Workers' Compensation	4,828.26 12,892.08	5,342.51 14,576.94	•
260 Workers' Compensation	12,892.08	14,576.94	10.170.77
·	*	•	•
970 Croup Inquirence Colf Inquirence	301.975.60		27,469.02
270 Group Insurance – Self-Insurance	,,	407,348.60	709,324.20
Total Personnel Services – Employee Benefits	\$791,893.91	\$955,248.66	\$1,747,142.57
300 Purchased Professional and Technical Services			
330 Other Professional Services	95,459.12	215,622.54	311,081.66
Total Purchased Professional and Technical Services	\$95,459.12	\$215,622.54	\$311,081.66
500 Other Purchased Services			
580 Travel	434.52		434.52
Total Other Purchased Services	\$434.52		\$434.52
600 Supplies			
610 General Supplies	3,249.63	7,543.64	10,793.27
630 Food	343.53	2,246.62	2,590.15
640 Books and Periodicals	143.69	17,325.11	17,468.80
Total Supplies	\$3,736.85	\$27,115.37	\$30,852.22
700 Property			
750 Equipment – Original and Additional	1,080.02	5,515.27	6,595.29
Total Property	\$1,080.02	\$5,515.27	\$6,595.29
800 Other Objects			
810 Dues and Fees	2,522.80	2,447.24	4,970.04
890 Miscellaneous Expenditures	810.23		810.23
Total Other Objects	\$3,333.03	\$2,447.24	\$5,780.27
Total 2380 Office of the Principal Services	\$2,360,354.59	\$2,860,877.95	\$5,221,232.54

Printed 2/9/2018 1:26:23 PM Page - 21 of 49

General	Fund	(10)	١
---------	------	------	---

2390 Other Administration Services	<u>Elementary</u>	<u>Secondary</u>	<u>Federal</u>	<u>Total</u>
100 Personnel Services – Salaries				
100 Personnel Services – Salaries				38,632.91
Total Personnel Services – Salaries				\$38,632.91
200 Personnel Services – Employee Benefits				
220 Social Security Contributions				2,728.37
230 PSERS Retirement Contributions				9,444.24
250 Unemployment Compensation				495.39
260 Workers' Compensation				296.06
270 Group Insurance – Self-Insurance				12,794.13
Total Personnel Services – Employee Benefits				\$25,758.19
Total 2390 Other Administration Services				\$64,391.10

Printed 2/9/2018 1:26:23 PM Page - 22 of 49

Genera	Fund	(1	0	
--------	------	----	---	--

2400 Support Services – Pupil Health	<u>Elementary</u>	<u>Secondary</u>	<u>Federal</u>	<u>Total</u>
100 Personnel Services – Salaries				
100 Personnel Services – Salaries				586,492.59
Total Personnel Services – Salaries				\$586,492.59
200 Personnel Services – Employee Benefits				
220 Social Security Contributions				43,740.66
230 PSERS Retirement Contributions				151,459.36
250 Unemployment Compensation				2,156.27
260 Workers' Compensation				5,158.12
270 Group Insurance – Self-Insurance				175,417.38
Total Personnel Services – Employee Benefits				\$377,931.79
300 Purchased Professional and Technical Services				
322 Professional Educational Services – lus				287.28
324 Professional Educational Services – Employee Training and Development Services				3,500.00
330 Other Professional Services				109,869.51
Total Purchased Professional and Technical Services				\$113,656.79
400 Purchased Property Services				
430 Repairs and Maintenance Services				2,720.49
Total Purchased Property Services				\$2,720.49
600 Supplies				
610 General Supplies				13,447.00
Total Supplies				\$13,447.00
Total 2400 Support Services – Pupil Health				\$1,094,248.66

Printed 2/9/2018 1:26:23 PM Page - 23 of 49

Genera	Fund	(1	0	
--------	------	----	---	--

2420 Medical Services	<u>Elementary</u>	<u>Secondary</u>	<u>Federal</u>	<u>Total</u>
100 Personnel Services – Salaries				
100 Personnel Services – Salaries				586,492.59
Total Personnel Services – Salaries				\$586,492.59
200 Personnel Services – Employee Benefits				
220 Social Security Contributions				43,740.66
230 PSERS Retirement Contributions				151,459.36
250 Unemployment Compensation				2,156.27
260 Workers' Compensation				5,158.12
270 Group Insurance – Self-Insurance				175,417.38
Total Personnel Services – Employee Benefits				\$377,931.79
300 Purchased Professional and Technical Services				
322 Professional Educational Services – lus				287.28
324 Professional Educational Services – Employee Training and Development Services				3,500.00
330 Other Professional Services				70,214.86
Total Purchased Professional and Technical Services				\$74,002.14
400 Purchased Property Services				
430 Repairs and Maintenance Services				2,720.49
Total Purchased Property Services				\$2,720.49
600 Supplies				
610 General Supplies				13,447.00
Total Supplies				\$13,447.00
Total 2420 Medical Services				\$1,054,594.01

015-2016 PDF-2057	Annual Financial Repor	rt - 06/30/2016 Fiscal Year End	d
J13-20101 DE-2031	Allitual i illalicial ixepol	it - 00/30/20 IO I ISCAI I CAI EIN	u

Detail of Governmental Fund Expenditures and Other Financing Uses - (EXP)

LEA: 124151902 Coatesville Area SD

Printed 2/9/2018 1:26:23 PM Page - 24 of 49

2430 Dental Services	Elementary	<u>Secondary</u>	<u>Federal</u>	<u>Total</u>
300 Purchased Professional and Technical Services				
330 Other Professional Services				39,654.65
Total Purchased Professional and Technical Services				\$39,654.65
Total 2430 Dental Services				\$39,654.65

\$1,101,614.88

LEA: 124151902 Coatesville Area SD

Total 2500 Support Services - Business

Printed 2/9/2018 1:26:23 PM Page - 25 of 49

General Fund (10)				
2500 Support Services – Business	<u>Elementary</u>	<u>Secondary</u>	<u>Federal</u>	<u>Total</u>
100 Personnel Services – Salaries100 Personnel Services – Salaries				582,569.87
Total Personnel Services – Salaries				\$582,569.87
 200 Personnel Services – Employee Benefits 220 Social Security Contributions 230 PSERS Retirement Contributions 250 Unemployment Compensation 260 Workers' Compensation 270 Group Insurance – Self-Insurance 				40,360.41 144,469.09 2,204.64 5,095.72 191,171.45
Total Personnel Services – Employee Benefits				\$383,301.31
300 Purchased Professional and Technical Services 330 Other Professional Services Total Purchased Professional and Technical Services				27,821.13 \$27,821.13
400 Purchased Property Services 440 Rentals				10,868.46
Total Purchased Property Services				\$10,868.46
500 Other Purchased Services530 Communications541 Advertising Related to Federal Grant Awards				80,219.25 3,321.26
Total Other Purchased Services				\$83,540.51
600 <u>Supplies</u> 610 General Supplies				9,178.42
Total Supplies				\$9,178.42
800 Other Objects 810 Dues and Fees				4,335.18
Total Other Objects				\$4,335.18

Printed 2/9/2018 1:26:23 PM Page - 26 of 49

General Fund (10)				
2510 Fiscal Services	Elementary	<u>Secondary</u>	<u>Federal</u>	<u>Total</u>
100 Personnel Services – Salaries100 Personnel Services – Salaries				582,569.87
Total Personnel Services – Salaries				\$582,569.87
 200 Personnel Services – Employee Benefits 220 Social Security Contributions 230 PSERS Retirement Contributions 250 Unemployment Compensation 260 Workers' Compensation 270 Group Insurance – Self-Insurance 				40,360.41 144,469.09 2,204.64 5,095.72 191,171.45
Total Personnel Services – Employee Benefits				\$383,301.31
300 Purchased Professional and Technical Services 330 Other Professional Services Total Purchased Professional and Technical Services				27,821.13 \$27,821.13
400 Purchased Property Services				
440 Rentals				10,868.46
Total Purchased Property Services				\$10,868.46
500 Other Purchased Services530 Communications541 Advertising Related to Federal Grant Awards				80,219.25 3,321.26
Total Other Purchased Services				\$83,540.51
600 <u>Supplies</u> 610 General Supplies				9,178.42
Total Supplies				\$9,178.42
800 Other Objects 810 Dues and Fees				4,335.18
Total Other Objects				\$4,335.18
Total 2510 Fiscal Services				\$1,101,614.88

Printed 2/9/2018 1:26:23 PM Page - 27 of 49

2511 Supervision of Fiscal Services - Head of Component	<u>Elementary</u>	<u>Secondary</u>	<u>Federal</u>	<u>Total</u>
100 Personnel Services – Salaries100 Personnel Services – Salaries				184,900.00
Total Personnel Services – Salaries				\$184,900.00
200 Personnel Services – Employee Benefits 220 Social Security Contributions 230 PSERS Retirement Contributions 250 Unemployment Compensation 260 Workers' Compensation 270 Group Insurance – Self-Insurance Total Personnel Services – Employee Benefits 600 Supplies				10,449.74 44,611.76 456.34 1,629.25 25,926.34 \$83,073.43
610 General Supplies				2,009.23
Total Supplies				\$2,009.23
800 Other Objects 810 Dues and Fees				50.00
Total Other Objects				\$50.00
Total 2511 Supervision of Fiscal Services - Head of Component				\$270,032.66

Printed 2/9/2018 1:26:23 PM Page - 28 of 49

2513 Receiving and Disbursing Funds Services	Elementary	<u>Secondary</u>	<u>Federal</u>	<u>Total</u>
100 Personnel Services – Salaries				
100 Personnel Services – Salaries				269,444.35
Total Personnel Services – Salaries				\$269,444.35
200 Personnel Services – Employee Benefits				
220 Social Security Contributions				20,386.53
230 PSERS Retirement Contributions				68,207.36
250 Unemployment Compensation				1,271.59
260 Workers' Compensation				2,339.52
270 Group Insurance – Self-Insurance				94,298.51
Total Personnel Services – Employee Benefits				\$186,503.51
300 Purchased Professional and Technical Services				
330 Other Professional Services				27,821.13
Total Purchased Professional and Technical Services				\$27,821.13
400 Purchased Property Services				
440 Rentals				10,868.46
Total Purchased Property Services				\$10,868.46
500 Other Purchased Services				
530 Communications				80,219.25
541 Advertising Related to Federal Grant Awards				3,321.26
Total Other Purchased Services				\$83,540.51
600 Supplies				
610 General Supplies				6,507.94
Total Supplies				\$6,507.94
800 Other Objects				
810 Dues and Fees				4,285.18
Total Other Objects				\$4,285.18
Total 2513 Receiving and Disbursing Funds Services				\$588,971.08

Printed 2/9/2018 1:26:23 PM Page - 29 of 49

2514 Payroll Services	<u>Elementary</u>	<u>Secondary</u>	<u>Federal</u>	<u>Total</u>
100 Personnel Services – Salaries				
100 Personnel Services – Salaries				128,225.52
Total Personnel Services – Salaries				\$128,225.52
200 Personnel Services – Employee Benefits				
220 Social Security Contributions				9,524.14
230 PSERS Retirement Contributions				31,649.97
250 Unemployment Compensation				476.71
260 Workers' Compensation				1,126.95
270 Group Insurance – Self-Insurance				70,946.60
Total Personnel Services – Employee Benefits				\$113,724.37
600 Supplies				
610 General Supplies				661.25
Total Supplies				\$661.25
Total 2514 Payroll Services				\$242,611.14

\$351.972.54

\$9.225.682.26

LEA: 124151902 Coatesville Area SD Printed 2/9/2018 1:26:23 PM Page - 30 of 49

General Fund (10)

400 Purchased Property Services

Total 2600 Operation and Maintenance of Plant Services

2600 Operation and Maintenance of Plant Services	<u>Elementary</u>	<u>Secondary</u>	<u>Federal</u>	<u>Total</u>
100 Personnel Services – Salaries				

100 Personnel Services – Salaries Total Personnel Services - Salaries

3.277.647.06 \$3,277,647.06 200 Personnel Services - Employee Benefits 220 Social Security Contributions 244,639.33 230 PSERS Retirement Contributions 838,252.20

250 Unemployment Compensation 13,963.87 260 Workers' Compensation 28.674.47 270 Group Insurance - Self-Insurance 1,414,110.84 Total Personnel Services - Employee Benefits \$2,539,640.71

300 Purchased Professional and Technical Services 324 Professional Educational Services - Employee Training and Development Services 40.00

330 Other Professional Services 156,568.19 350 Security / Safety Services 76,882.62 390 Other Purchased Professional and Technical Services 18,642.67

Total Purchased Professional and Technical Services \$252,133.48

410 Cleaning Services 139,012.17 420 Utility Services 1,597,435.71

430 Repairs and Maintenance Services 250,661.97 440 Rentals 48,543.45

460 Extermination Services 9,934.38

Total Purchased Property Services \$2,045,587.68

500 Other Purchased Services

521 Fire Insurance 135,202.00 522 Automotive Liability Insurance 17,463.00

523 General Property and Liability Insurance 79,447.00

529 Other Insurance 19,997.00 580 Travel 89.18

Total Other Purchased Services \$252,198.18

600 Supplies

610 General Supplies 351,972.54 351,972.54 620 Energy 432,662.81

\$784,635.35 **Total Supplies** \$351,972.54

700 Property 21.440.56

750 Equipment - Original and Additional 51,909.24 760 Equipment - Replacement

Total Property \$73,349.80

800 Other Objects

Page 90

810 Dues and Fees 490.00 **Total Other Objects** \$490.00

Printed 2/9/2018 1:26:23 PM Page - 31 of 49

General F	Fund (1	O,
-----------	---------	----

2610 Supervision of Operation and Maintenance of Plant Services	<u>Elementary</u>	<u>Secondary</u>	<u>Federal</u>	<u>Total</u>
100 Personnel Services – Salaries				
100 Personnel Services – Salaries				45,498.23
Total Personnel Services – Salaries				\$45,498.23
200 Personnel Services – Employee Benefits				
220 Social Security Contributions				3,427.96
230 PSERS Retirement Contributions				8,754.40
250 Unemployment Compensation				360.12
260 Workers' Compensation				379.72
270 Group Insurance – Self-Insurance				15,665.26
Total Personnel Services – Employee Benefits				\$28,587.46
300 Purchased Professional and Technical Services				
324 Professional Educational Services – Employee Training and Development Services				40.00
330 Other Professional Services				152,139.32
Total Purchased Professional and Technical Services				\$152,179.32
400 Purchased Property Services				
440 Rentals				1,712.67
Total Purchased Property Services				\$1,712.67
Total 2610 Supervision of Operation and Maintenance of Plant Services				\$227.977.68

Printed 2/9/2018 1:26:23 PM Page - 32 of 49

General	Fund	(10)
---------	------	------

2611 Supervision of Operation and Maintenance of Plant Services – Head of Component	<u>Elementary</u>	<u>Secondary</u>	<u>Federal</u>	<u>Total</u>
100 Personnel Services – Salaries				
100 Personnel Services – Salaries				45,498.23
Total Personnel Services – Salaries				\$45,498.23
200 Personnel Services – Employee Benefits				
220 Social Security Contributions				3,427.96
230 PSERS Retirement Contributions				8,754.40
250 Unemployment Compensation				360.12
260 Workers' Compensation				379.72
270 Group Insurance – Self-Insurance				15,665.26
Total Personnel Services – Employee Benefits				\$28,587.46
300 Purchased Professional and Technical Services				
324 Professional Educational Services – Employee Training and Development Services				40.00
330 Other Professional Services				152,139.32
Total Purchased Professional and Technical Services				\$152,179.32
400 Purchased Property Services				
440 Rentals				1,712.67
Total Purchased Property Services				\$1,712.67
Total 2611 Supervision of Operation and Maintenance of Plant Services – Head of Component				\$227,977.68

\$351,972.54

LEA: 124151902 Coatesville Area SD

Total 2620 Operation of Buildings Services

Printed 2/9/2018 1:26:23 PM

Page - 33 of 49

\$8,301,802.10

General Fund (10)				
2620 Operation of Buildings Services	<u>Elementary</u>	<u>Secondary</u>	<u>Federal</u>	<u>Total</u>
100 Personnel Services – Salaries				
100 Personnel Services – Salaries				2,907,645.68
Total Personnel Services – Salaries				\$2,907,645.68
 200 Personnel Services – Employee Benefits 220 Social Security Contributions 230 PSERS Retirement Contributions 250 Unemployment Compensation 260 Workers' Compensation 270 Group Insurance – Self-Insurance 				217,181.06 746,908.07 12,394.57 25,436.38 1,225,040.83
Total Personnel Services – Employee Benefits				\$2,226,960.91
 300 <u>Purchased Professional and Technical Services</u> 390 Other Purchased Professional and Technical Services 				18,642.67
Total Purchased Professional and Technical Services				\$18,642.67
400 Purchased Property Services 410 Cleaning Services 420 Utility Services 430 Repairs and Maintenance Services 440 Rentals 460 Extermination Services				139,012.17 1,597,435.71 250,239.47 46,830.78 9,934.38
Total Purchased Property Services				\$2,043,452.51
500 Other Purchased Services 521 Fire Insurance 522 Automotive Liability Insurance 523 General Property and Liability Insurance 529 Other Insurance 580 Travel				135,202.00 17,463.00 79,447.00 14,424.00 89.18
Total Other Purchased Services				\$246,625.18
600 <u>Supplies</u>610 General Supplies620 Energy		351,972.54		351,972.54 432,662.81
Total Supplies		\$351,972.54		\$784,635.35
 700 Property 750 Equipment – Original and Additional 760 Equipment – Replacement 				21,440.56 51,909.24
Total Property				\$73,349.80
800 Other Objects 810 Dues and Fees				490.00
Total Other Objects				\$490.00

Printed 2/9/2018 1:26:23 PM Page - 34 of 49

2630 Care and Upkeep of Grounds Services	<u>Elementary</u>	<u>Secondary</u>	<u>Federal</u>	<u>Total</u>
100 Personnel Services – Salaries100 Personnel Services – Salaries				227,035.25
Total Personnel Services – Salaries				\$227,035.25
200 Personnel Services – Employee Benefits				
220 Social Security Contributions				16,778.79
230 PSERS Retirement Contributions				58,467.54
250 Unemployment Compensation				767.57
260 Workers' Compensation				2,009.37
270 Group Insurance – Self-Insurance				112,990.08
Total Personnel Services – Employee Benefits				\$191,013.35
Total 2630 Care and Upkeep of Grounds Services				\$418,048.60

Printed 2/9/2018 1:26:23 PM Page - 35 of 49

General Fund (10)

2660 Safety and Security Services	<u>Elementary</u>	<u>Secondary</u>	<u>Federal</u>	<u>Total</u>
100 Personnel Services – Salaries				
100 Personnel Services – Salaries				97,467.90
Total Personnel Services – Salaries				\$97,467.90
200 Personnel Services – Employee Benefits				
220 Social Security Contributions				7,251.52
230 PSERS Retirement Contributions				24,122.19
250 Unemployment Compensation				441.61
260 Workers' Compensation				849.00
270 Group Insurance – Self-Insurance				60,414.67
Total Personnel Services – Employee Benefits				\$93,078.99
300 Purchased Professional and Technical Services				
330 Other Professional Services				4,428.87
350 Security / Safety Services				76,882.62
Total Purchased Professional and Technical Services				\$81,311.49
400 Purchased Property Services				
430 Repairs and Maintenance Services				422.50
Total Purchased Property Services				\$422.50
500 Other Purchased Services				
529 Other Insurance				5,573.00
Total Other Purchased Services				\$5,573.00
Total 2660 Safety and Security Services				\$277,853.88

Printed 2/9/2018 1:26:23 PM Page - 36 of 49

General Fund (10

2700 Student Transportation Services	<u>Elementary</u>	<u>Secondary</u>	<u>Federal</u>	<u>Total</u>
100 Personnel Services - Salaries				
100 Personnel Services – Salaries				121,766.40
Total Personnel Services – Salaries				\$121,766.40
200 Personnel Services – Employee Benefits				
220 Social Security Contributions				9,015.30
230 PSERS Retirement Contributions				31,448.25
250 Unemployment Compensation				409.81
260 Workers' Compensation				1,072.15
270 Group Insurance – Self-Insurance				45,138.60
Total Personnel Services – Employee Benefits				\$87,084.11
500 Other Purchased Services				
513 Contracted Carriers			63,171.77	8,908,428.77
516 Student Transportation Services From the IU				23,612.27
519 Student Transportation Services From Other Sources				10.00
530 Communications				6,334.00
Total Other Purchased Services			\$63,171.77	\$8,938,385.04
600 Supplies				
610 General Supplies				11,289.32
Total Supplies				\$11,289.32
800 Other Objects				
810 Dues and Fees				295.00
Total Other Objects				\$295.00
Total 2700 Student Transportation Services			\$63,171.77	\$9,158,819.87

Printed 2/9/2018 1:26:23 PM Page - 37 of 49

2710 Supervision of Student Transportation Services	<u>Elementary</u>	<u>Secondary</u>	<u>Federal</u>	<u>Total</u>
100 Personnel Services – Salaries				
100 Personnel Services – Salaries				121,766.40
Total Personnel Services – Salaries				\$121,766.40
200 Personnel Services – Employee Benefits				
220 Social Security Contributions				9,015.30
230 PSERS Retirement Contributions				31,448.25
250 Unemployment Compensation				409.81
260 Workers' Compensation				1,072.15
270 Group Insurance – Self-Insurance				45,138.60
Total Personnel Services – Employee Benefits				\$87,084.11
500 Other Purchased Services				
530 Communications				6,334.00
Total Other Purchased Services				\$6,334.00
600 Supplies				
610 General Supplies				11,289.32
Total Supplies				\$11,289.32
800 Other Objects				
810 Dues and Fees				295.00
Total Other Objects				\$295.00
Total 2710 Supervision of Student Transportation Services				\$226,768.83

Printed 2/9/2018 1:26:23 PM Page - 38 of 49

Genera	l Fund	(10)
--------	--------	------

2711 Supervision of Student Transportation Services – Head of Component	<u>Elementary</u>	<u>Secondary</u>	<u>Federal</u>	<u>Total</u>
100 Personnel Services – Salaries				
100 Personnel Services – Salaries				121,766.40
Total Personnel Services – Salaries				\$121,766.40
200 <u>Personnel Services – Employee Benefits</u>				
220 Social Security Contributions				9,015.30
230 PSERS Retirement Contributions				31,448.25
250 Unemployment Compensation 260 Workers' Compensation				409.81 1,072.15
270 Group Insurance – Self-Insurance				45,138.60
Total Personnel Services – Employee Benefits				\$87,084.11
500 Other Purchased Services				
530 Communications				6,334.00
Total Other Purchased Services				\$6,334.00
600 Supplies				
610 General Supplies				11,289.32
Total Supplies				\$11,289.32
800 Other Objects				
810 Dues and Fees				295.00
Total Other Objects				\$295.00
Total 2711 Supervision of Student Transportation Services – Head of Component				\$226,768.83

Printed 2/9/2018 1:26:23 PM Page - 39 of 49

2720 Vehicle Operation Services	<u>Elementary</u>	<u>Secondary</u>	<u>Federal</u>	<u>Total</u>
500 Other Purchased Services				
513 Contracted Carriers			63,171.77	7,969,783.42
516 Student Transportation Services From the IU				23,612.27
519 Student Transportation Services From Other Sources				10.00
Total Other Purchased Services			\$63,171.77	\$7,993,405.69
Total 2720 Vehicle Operation Services			\$63,171.77	\$7,993,405.69

2015-2016 PDE-2057 Annual Financial Report - 06/30/2016 Fiscal	Year End

Detail of Governmental Fund Expenditures and Other Financing Uses - (EXP)

LEA: 124151902 Coatesville Area SD

Printed 2/9/2018 1:26:23 PM Page - 40 of 49

General Fund (10)

2750 Nonpublic Transportation	<u>Elementary</u>	<u>Secondary</u>	<u>Federal</u>	<u>Total</u>
500 Other Purchased Services				
513 Contracted Carriers				938,645.35
Total Other Purchased Services				\$938,645,35

Total 2750 Nonpublic Transportation \$938,645.35

Page - 41 of 49

LEA: 124151902 Coatesville Area SD

Printed 2/9/2018 1:26:23 PM

General Fund (10)				
2800 Support Services – Central	<u>Elementary</u>	<u>Secondary</u>	<u>Federal</u>	<u>Total</u>
100 Personnel Services – Salaries				
100 Personnel Services – Salaries				200,559.29
Total Personnel Services – Salaries				\$200,559.29
200 Personnel Services – Employee Benefits				
220 Social Security Contributions				15,155.75
230 PSERS Retirement Contributions 250 Unemployment Compensation				49,072.32 1,040.84
260 Workers' Compensation				1,744.09
270 Group Insurance – Self-Insurance				75,265.28
Total Personnel Services – Employee Benefits				\$142,278.28
300 Purchased Professional and Technical Services				
324 Professional Educational Services – Employee Training and Development Services			5,500.00	15,045.20
330 Other Professional Services 340 Technical Services				348,853.64 608,513.24
Total Purchased Professional and Technical Services			\$5,500.00	\$972,412.08
400 Purchased Property Services				,
430 Repairs and Maintenance Services				1,142.56
440 Rentals				413,741.74
Total Purchased Property Services				\$414,884.30
500 Other Purchased Services				
530 Communications				201,950.02
541 Advertising Related to Federal Grant Awards 580 Travel				395.00 173.88
Total Other Purchased Services				\$202,518.90
600 Supplies				,
610 General Supplies				168,612.58
630 Food				1.20
640 Books and Periodicals				876.99
650 Supplies & Fees – Technology Related Total Supplies				61.42 \$169,552.19
700 Property				ψ109,332.19
750 Equipment – Original and Additional				8,278.76
760 Equipment – Replacement				533,165.72
Total Property				\$541,444.48
800 Other Objects				
810 Dues and Fees				1,638.06
Total Other Objects				\$1,638.06
Total 2800 Support Services – Central			\$5,500.00	\$2,645,287.58

Printed 2/9/2018 1:26:23 PM Page - 42 of 49

2810 Planning, Research, Development and Evaluation Services	Elementary	<u>Secondary</u>	<u>Federal</u>	<u>Total</u>
300 Purchased Professional and Technical Services				
324 Professional Educational Services – Employee Training and Development Services			5,500.00	5,500.00
Total Purchased Professional and Technical Services			\$5,500.00	\$5,500.00
Total 2810 Planning, Research, Development and Evaluation Services			\$5,500.00	\$5,500.00

Printed 2/9/2018 1:26:23 PM Page - 43 of 49

General Fund (10)				
2830 Staff Services	<u>Elementary</u>	<u>Secondary</u>	<u>Federal</u>	<u>Total</u>
100 Personnel Services – Salaries 100 Personnel Services – Salaries				193,544.40
Total Personnel Services – Salaries				\$193,544.40
200 Personnel Services – Employee Benefits 220 Social Security Contributions 230 PSERS Retirement Contributions 250 Unemployment Compensation 260 Workers' Compensation				14,618.82 47,461.08 1,040.84 1,680.68
270 Group Insurance – Self-Insurance Total Personnel Services – Employee Benefits				62,634.86 \$127,436.28
300 Purchased Professional and Technical Services 324 Professional Educational Services – Employee Training and Development Services 330 Other Professional Services				4,225.00 318,179.60
Total Purchased Professional and Technical Services				\$322,404.60
400 Purchased Property Services 440 Rentals				1,615.44
Total Purchased Property Services				\$1,615.44
500 Other Purchased Services541 Advertising Related to Federal Grant Awards580 Travel				395.00 113.62
Total Other Purchased Services				\$508.62
 600 Supplies 610 General Supplies 630 Food 640 Books and Periodicals 				2,266.64 1.20 876.99
Total Supplies				\$3,144.83
800 Other Objects 810 Dues and Fees				1,638.06
Total Other Objects				\$1,638.06
Total 2830 Staff Services				\$650,292.23

Printed 2/9/2018 1:26:23 PM Page - 44 of 49

General	Fund	(10)
---------	------	------

2832 Recruitment and Placement Services	<u>Elementary</u>	<u>Secondary</u>	<u>Federal</u>	<u>Total</u>
100 Personnel Services – Salaries				
100 Personnel Services – Salaries				41,622.62
Total Personnel Services – Salaries				\$41,622.62
 200 Personnel Services – Employee Benefits 220 Social Security Contributions 230 PSERS Retirement Contributions 250 Unemployment Compensation 260 Workers' Compensation 270 Group Insurance – Self-Insurance 				3,158.13 9,547.36 322.24 340.46 15,393.38
Total Personnel Services – Employee Benefits				\$28,761.57
 300 Purchased Professional and Technical Services 324 Professional Educational Services – Employee Training and Development Services 330 Other Professional Services 				4,225.00 318,179.60
Total Purchased Professional and Technical Services				\$322,404.60
400 Purchased Property Services 440 Rentals				1,615.44
Total Purchased Property Services				\$1,615.44
500 Other Purchased Services541 Advertising Related to Federal Grant Awards580 Travel				395.00 113.62
Total Other Purchased Services				\$508.62
600 <u>Supplies</u> 610 General Supplies 630 Food 640 Books and Periodicals				2,266.64 1.20 876.99
Total Supplies				\$3,144.83
800 Other Objects 810 Dues and Fees				1,638.06
Total Other Objects				\$1,638.06
Total 2832 Recruitment and Placement Services				\$399,695.74

Printed 2/9/2018 1:26:23 PM Page - 45 of 49

2833 Staff Accounting Services	<u>Elementary</u>	<u>Secondary</u>	<u>Federal</u>	<u>Total</u>
100 Personnel Services – Salaries				
100 Personnel Services – Salaries				151,921.78
Total Personnel Services – Salaries				\$151,921.78
200 Personnel Services – Employee Benefits				
220 Social Security Contributions				11,460.69
230 PSERS Retirement Contributions				37,913.72
250 Unemployment Compensation				718.60
260 Workers' Compensation				1,340.22
270 Group Insurance – Self-Insurance				47,241.48
Total Personnel Services – Employee Benefits				\$98,674.71
Total 2833 Staff Accounting Services				\$250.596.49

Printed 2/9/2018 1:26:23 PM Page - 46 of 49

2840 Data Processing Services	<u>Elementary</u>	<u>Secondary</u>	<u>Federal</u>	<u>Total</u>
 300 Purchased Professional and Technical Services 324 Professional Educational Services – Employee Training and Development Services 330 Other Professional Services 340 Technical Services 				5,320.20 30,674.04 608,513.24
Total Purchased Professional and Technical Services				\$644,507.48
 400 Purchased Property Services 430 Repairs and Maintenance Services 440 Rentals 				1,142.56 412,126.30
Total Purchased Property Services				\$413,268.86
500 Other Purchased Services530 Communications580 Travel				201,950.02 60.26
Total Other Purchased Services				\$202,010.28
600 <u>Supplies</u>610 General Supplies650 Supplies & Fees – Technology Related				166,345.94 61.42
Total Supplies				\$166,407.36
 700 Property 750 Equipment – Original and Additional 760 Equipment – Replacement 				8,278.76 533,165.72
Total Property				\$541,444.48
Total 2840 Data Processing Services				\$1.967.638.46

Printed 2/9/2018 1:26:23 PM Page - 47 of 49

2850 State and Federal Agency Liaison Services	<u>Elementary</u>	<u>Secondary</u>	<u>Federal</u>	<u>Total</u>
100 Personnel Services – Salaries100 Personnel Services – Salaries				7,014.89
Total Personnel Services – Salaries				\$7,014.89
200 Personnel Services – Employee Benefits				
220 Social Security Contributions				536.93
230 PSERS Retirement Contributions				1,611.24
260 Workers' Compensation				63.41
270 Group Insurance – Self-Insurance				12,630.42
Total Personnel Services – Employee Benefits				\$14,842.00
Total 2850 State and Federal Agency Liaison Services				\$21,856.89

Printed 2/9/2018 1:26:23 PM Page - 48 of 49

2900 Other Support Services	<u>Elementary</u>	<u>Secondary</u>	<u>Federal</u>	<u>Total</u>
300 Purchased Professional and Technical Services				
330 Other Professional Services				5,873.22
Total Purchased Professional and Technical Services				\$5,873.22
500 Other Purchased Services				
595 IU Payments By Withholding				49,973.23
Total Other Purchased Services				\$49,973.23
Total 2900 Other Support Services				\$55,846.45

Printed 2/9/2018 1:26:23 PM Page - 49 of 49

General Fund (10)

2910 Support Services Not Listed Elsewhere In the 2000 Series	<u>Elementary</u>	<u>Secondary</u>	<u>Federal</u>	<u>Total</u>
300 Purchased Professional and Technical Services				
330 Other Professional Services				5,873.22
Total Purchased Professional and Technical Services				\$5,873.22
500 Other Purchased Services				
595 IU Payments By Withholding				49,973.23
Total Other Purchased Services				\$49,973.23
Total 2910 Support Services Not Listed Elsewhere In the 2000 Series				\$55,846.45

15,418.38 **\$15,418.38**

\$1,128,908.82

800 Other Objects

Total Other Objects

810 Dues and Fees

Total 3000 Operation of Non-Instructional Services

Printed 2/9/2018 1:26:27 PM

Page - 2 of 3

General Fund (10)				
3200 Student Activities	<u>Elementary</u>	<u>Secondary</u>	<u>Federal</u>	<u>Total</u>
100 Personnel Services – Salaries				
100 Personnel Services – Salaries				471,268.16
Total Personnel Services – Salaries				\$471,268.16
200 <u>Personnel Services – Employee Benefits</u>				
220 Social Security Contributions				35,768.48
230 PSERS Retirement Contributions 250 Unemployment Compensation				95,472.00 2,733.17
260 Workers' Compensation				4,114.83
270 Group Insurance – Self-Insurance				44,173.14
Total Personnel Services – Employee Benefits				\$182,261.62
300 Purchased Professional and Technical Services				
330 Other Professional Services				237,498.92
Total Purchased Professional and Technical Services				\$237,498.92
400 Purchased Property Services				
430 Repairs and Maintenance Services				37,647.70
Total Purchased Property Services				\$37,647.70
500 Other Purchased Services				
510 Student Transportation Services				119,766.02
520 Insurance – General				11,219.00
Total Other Purchased Services				\$130,985.02
600 <u>Supplies</u>				
610 General Supplies				41,540.55
Total Supplies				\$41,540.55
700 Property				
750 Equipment – Original and Additional				4,518.60
Total Property				\$4,518.60
800 Other Objects				
810 Dues and Fees				15,418.38
Total Other Objects				\$15,418.38
Total 3200 Student Activities				\$1,121,138.95

Printed 2/9/2018 1:26:27 PM Page - 3 of 3

General Fund (10)

3300 Community Services	Elementary	<u>Secondary</u>	<u>Federal</u>	<u>Total</u>
600 Supplies				
610 General Supplies			7,769.87	7,769.87
Total Supplies			\$7,769.87	\$7,769.87
Total 3300 Community Services			\$7,769.87	\$7,769.87

Printed 2/9/2018 1:26:29 PM	Page - 1 of 4
General Fund (10)	
5000 Other Expenditures and Financing Uses	<u>Total</u>
800 Other Objects	
830 Interest	8,189,622.26
880 Refunds of Prior Years' Receipts	103.33
Total Other Objects	\$8,189,725.59
900 Other Uses of Funds	
910 Redemption of Principal	6,960,000.00

\$6,960,000.00

\$15,149,725.59

2015-2016 PDE-2057 Annual Financial Report - 06/30/2016 Fiscal Year End

LEA: 124151902 Coatesville Area SD

Total Other Uses of Funds

Total 5000 Other Expenditures and Financing Uses

. 		
2015-2016 PDF-2057	Annual Financial Report -	· 06/30/2016 Fiscal Year End
.0 10 20 10 1 02 2001	Ailliaai i illallolai Nopoli	OO/OO/EO IO I ISOUI I CUI EIIU

Page - 2 of 4

LEA: 124151902 Coatesville Area SD

Printed 2/9/2018 1:26:29 PM

General Fund (10)

5100 Debt Service / Other Expenditures and Financing Uses	<u>Elementary</u>	<u>Secondary</u>	<u>Federal</u>	<u>Total</u>
800 Other Objects				
830 Interest				8,189,622.26
880 Refunds of Prior Years' Receipts				103.33
Total Other Objects				\$8,189,725.59
900 Other Uses of Funds				
910 Redemption of Principal				6,960,000.00
Total Other Uses of Funds				\$6,960,000.00
Total 5100 Debt Service / Other Expenditures and Financing Uses				\$15,149,725.59

\$15,149,622.26

LEA: 124151902 Coatesville Area SD

Printed 2/9/2018 1:26:29 PM Page - 3 of 4

General Fund (10)

Total 5110 Debt Service

5110 Debt Service	<u>Elementary</u>	<u>Secondary</u>	<u>Federal</u>	<u>Total</u>
800 Other Objects				
830 Interest				8,189,622.26
Total Other Objects				\$8,189,622.26
900 Other Uses of Funds				
910 Redemption of Principal				6,960,000.00
Total Other Uses of Funds				\$6,960,000.00

- 			
015-2016 PDE-2057 A	nnual Financial Ro	nort - 06/30/2016 Fig	cal Year End
713-2010 1 DE-203 <i>1 F</i>	umuan i manciai ive	POIL - 00/30/2010 1 13	ocai i cai Liiu

LEA: 124151902 Coatesville Area SD

Printed 2/9/2018 1:26:29 PM Page - 4 of 4

General Fund (10)

5130 Refund of Prior Year Revenues / Receipts	Elementary	<u>Secondary</u>	<u>Federal</u>	<u>Total</u>
800 Other Objects				
880 Refunds of Prior Years' Receipts				103.33
Total Other Objects				\$103.33
Total 5130 Refund of Prior Year Revenues / Receipts				\$103.33

LEA: 124151902 Coatesville Area SD Printed 2/9/2018 1:26:26 PM	Page - 1 of 4
Other Capital Projects Fund (39)	
2000 Support Services	<u>Total</u>
800 Other Objects	
810 Dues and Fees	75.71

\$75.71

\$75.71

2015-2016 PDE-2057 Annual Financial Report - 06/30/2016 Fiscal Year End

Total Other Objects

Total 2000 Support Services

115-2016 PDF-2057	Annual Financial Repor	+ - 06/30/2016 Fis	cal Year End
J13-2010 FDE-203 <i>1</i>	Allitual Fillaticial Nepul	1 - 00/30/20 10 F18	cai i eai Eilu

LEA: 124151902 Coatesville Area SD

Printed 2/9/2018 1:26:26 PM

Page - 2 of 4

Other Capital	Projects	Fund	(39)
---------------	----------	------	------

2500 Support Services – Business	Elementary	<u>Secondary</u>	<u>Federal</u>	<u>Total</u>
800 Other Objects				
810 Dues and Fees				75.71
Total Other Objects				\$75.71
Total 2500 Support Services – Business				\$75.71

115-2016 PDF-2057	Annual Financial	Report - 06/30/20	016 Fiscal Year End	
713-2010 1 DE-2031	Allitual I Illalicial	TOPOIL OUISOIL	JIO I ISCAI I CAI EIIA	

LEA: 124151902 Coatesville Area SD

Printed 2/9/2018 1:26:26 PM Page - 3 of 4

Other Capital Projects Fund (39)

2510 Fiscal Services	Elementary	<u>Secondary</u>	<u>Federal</u>	<u>Total</u>
800 Other Objects				
810 Dues and Fees				75.71
Total Other Objects				\$75.71
Total 2510 Fiscal Services				\$75.71

- 			
015-2016 PDE-2057 A	nnual Financial Ro	nort - 06/30/2016 Fig	cal Year End
713-2010 1 DE-203 <i>1 F</i>	umuan i manciai ive	POIL - 00/30/2010 1 13	ocai i cai Liiu

Page - 4 of 4

LEA: 124151902 Coatesville Area SD

Printed 2/9/2018 1:26:26 PM

Other Capital Projects Fund (39)

2513 Receiving and Disbursing Funds Services	<u>Elementary</u>	<u>Secondary</u>	<u>Federal</u>	<u>Total</u>
800 Other Objects				
810 Dues and Fees				75.71
Total Other Objects				\$75.71
Total 2513 Receiving and Disbursing Funds Services				\$75.71

LEA: 124151902 Coatesville Area SD	
Printed 2/9/2018 1:26:28 PM	Page - 1 of 2
Other Capital Projects Fund (39)	
4000 Facilities Acquisition, Construction and Improvement Services	<u>Total</u>
300 Purchased Professional and Technical Services	
330 Other Professional Services	123,728.17
Total Purchased Professional and Technical Services	\$123,728.17
400 Purchased Property Services	
450 Construction Services	1,100,469.25
Total Purchased Property Services	\$1,100,469.25

\$1,224,197.42

2015-2016 PDE-2057 Annual Financial Report - 06/30/2016 Fiscal Year End

Total 4000 Facilities Acquisition, Construction and Improvement Services

- 			
015-2016 PDE-2057 A	nnual Financial Ro	nort - 06/30/2016 Fig	cal Year End
713-2010 1 DE-203 <i>1 F</i>	umuan i manciai ive	POIL - 00/30/2010 1 13	ocai i cai Liiu

LEA: 124151902 Coatesville Area SD

Printed 2/9/2018 1:26:28 PM

Page - 2 of 2

Other Capit	al Projects	Fund (39)
-------------	-------------	-----------

4600 Existing Building Improvement Services	Elementary	<u>Secondary</u>	<u>Federal</u>	<u>Total</u>
300 Purchased Professional and Technical Services				
330 Other Professional Services				123,728.17
Total Purchased Professional and Technical Services				\$123,728.17
400 Purchased Property Services				
450 Construction Services				1,100,469.25
Total Purchased Property Services				\$1,100,469.25
Total 4600 Existing Building Improvement Services				\$1,224,197.42

Page - 1 of 2

LEA: 124151902 Coatesville Area SD

Printed 2/9/2018 1:26:30 PM

	General Fund(10)	Public Purpose Trust(27)	Other Compt Approved (28)	Athletic / Activity(29)	Capital Reserve (690, 1850)(31)
1000 Instruction					
1100 Regular Programs - Elementary / Secondary	67,772,995.57				
1200 Special Programs - Elementary / Secondary	33,125,905.86				
1300 Vocational Education	3,425,474.67				
1400 Other Instructional Programs - Elementary / Secondary	254,867.01				
1500 Nonpublic School Programs	24,390.07				
Total Instruction	\$104,603,633.18				
2000 Support Services					
2100 Support Services - Students	4,378,491.25				
2200 Support Services - Instructional Staff	2,519,424.15				
2300 Support Services - Administration	7,621,861.90				
2400 Support Services - Pupil Health	1,094,248.66				
2500 Support Services - Business	1,101,614.88				
2600 Operation and Maintenance of Plant Services	9,225,682.26				
2700 Student Transportation Services	9,158,819.87				
2800 Support Services - Central	2,645,287.58				
2900 Other Support Services	55,846.45				
Total Support Services	\$37,801,277.00				
3000 Operation of Non-Instructional Services					
3200 Student Activities	1,121,138.95				
3300 Community Services	7,769.87				
Total Operation of Non-Instructional Services	\$1,128,908.82				
4000 <u>Facilities Acquisition, Construction and Improvement Services</u> 4600 Existing Building Improvement Services					
Total Facilities Acquisition, Construction and Improvement Services					
5000 Other Expenditures and Financing Uses 5100 Debt Service / Other Expenditures and Financing Uses	15,149,725.59				
Total Other Expenditures and Financing Uses	\$15,149,725.59				
TOTAL ACTUAL EXPENDITURES & OTHER FINANCING USES	\$158,683,544.59				

Page - 2 of 2

LEA: 124151902 Coatesville Area SD

Printed 2/9/2018 1:26:30 PM

	Capital Reserve (1431)(32)	Other Capital Projects Fund(39)	Debt Service(40)	Permanent(90)	<u>Total</u>
1000 Instruction					
1100 Regular Programs - Elementary / Secondary					67,772,995.57
1200 Special Programs - Elementary / Secondary					33,125,905.86
1300 Vocational Education					3,425,474.67
1400 Other Instructional Programs - Elementary / Secondary					254,867.01
1500 Nonpublic School Programs					24,390.07
Total Instruction					\$104,603,633.18
2000 Support Services					
2100 Support Services - Students					4,378,491.25
2200 Support Services - Instructional Staff					2,519,424.15
2300 Support Services - Administration					7,621,861.90
2400 Support Services - Pupil Health					1,094,248.66
2500 Support Services - Business		75.71			1,101,690.59
2600 Operation and Maintenance of Plant Services					9,225,682.26
2700 Student Transportation Services					9,158,819.87
2800 Support Services - Central					2,645,287.58
2900 Other Support Services					55,846.45
Total Support Services		\$75.71			\$37,801,352.71
3000 Operation of Non-Instructional Services					
3200 Student Activities					1,121,138.95
3300 Community Services					7,769.87
Total Operation of Non-Instructional Services					\$1,128,908.82
4000 Facilities Acquisition, Construction and Improvement Service	<u>s</u>				
4600 Existing Building Improvement Services		1,224,197.42			1,224,197.42
Total Facilities Acquisition, Construction and Improvement Services		\$1,224,197.42			\$1,224,197.42
5000 Other Expenditures and Financing Uses					
5100 Debt Service / Other Expenditures and Financing Uses					15,149,725.59
Total Other Expenditures and Financing Uses					\$15,149,725.59
TOTAL ACTUAL EXPENDITURES & OTHER FINANCING USES		\$1,224,273.13			\$159,907,817.72

Page - 1 of 1

Printed 2/9/2018 1:26:35 PM

PSERS Salary Data (Salary Data should relate to the General Fund only)

Amount Description	Amount
Total Salary Base for salaries subject to PSERS withholding	47,793,798.00
Total Federally Funded salaries subject to PSERS withholding	785,100.00

Title I Expenditure Data

Amount Description	Amount
Expenditures Funded with Current Title I Funds	1,438,059.00
Expenditures Funded with Carry over Title I Funds	
Total Title I Expenditure Data	\$1,438,059.00

Title I ARRA Amount

Amount Description	Amount
Portion of Total Title I Expenditures funded with ARRA Title I	

Page - 1 of 1

LEA: 124151902 Coatesville Area SD

Printed 2/9/2018 1:26:35 PM

Benefits for Staff Relative to Collective Bargaining Agreements

	OBJECT	COVERED	NOT COVERED	TOTAL
10 General Fund				
	211 Medical Insurance			
	212 Dental Insurance			
	215 Eye Care Insurance			
	216 Prescription Insurance			
	271 Self-Insurance Medical Benefits	9,531,482.00		9,531,482.00
	272 Self-Insurance Dental Benefits	789,564.00		789,564.00
	275 Self-Insurance Eye Care Benefits	128,195.00		128,195.00
	276 Self-Insurance Prescription Benefits	2,941,187.00		2,941,187.00
	FUND TOTAL	\$13,390,428.00		\$13,390,428.00
50 Enterprise Fund				
	211 Medical Insurance			
	212 Dental Insurance			
	215 Eye Care Insurance			
	216 Prescription Insurance			
	271 Self-Insurance Medical Benefits	203,760.00		203,760.00
	272 Self-Insurance Dental Benefits	16,483.00		16,483.00
	275 Self-Insurance Eye Care Benefits	2,984.00		2,984.00
	276 Self-Insurance Prescription Benefits	44,872.00		44,872.00
	FUND TOTAL	\$268,099.00		\$268,099.00
60 Internal Service Fund	No Self Insurance data to report			
	211 Medical Insurance			
	212 Dental Insurance			
	215 Eye Care Insurance			
	216 Prescription Insurance			
	271 Self-Insurance Medical Benefits			
	272 Self-Insurance Dental Benefits			
	275 Self-Insurance Eye Care Benefits			
	276 Self-Insurance Prescription Benefits			
	FUND TOTAL			
Total of All Funds		\$13,658,527.00		\$13,658,527.00

Printed 2/9/2018 1:26:36 PM

Page - 1 of 1

Function	Special Education (Prior Year)	Nonspecial Education (Prior Year)	Total (Prior Year)	Special Education (Current Year)	Nonspecial Education (Current Year)	Total (Current Year)
2120 Guidance Services	513,801.27	2,121,465.39	2,635,266.66	556,495.12	2,297,326.01	2,853,821.13
2140 Psychological Services	278,154.62	1,148,489.55	1,426,644.17	201,938.25	833,642.54	1,035,580.79
2150 Speech Pathology and Audiology Services						
2160 Social Work Services						
2260 Instruction and Curriculum Development Services	153,505.39	633,817.75	787,323.14	179,454.22	740,823.85	920,278.07
2350 Legal and Accounting Services	200,203.72	826,633.36	1,026,837.08	187,377.37	773,532.23	960,909.60
2420 Medical Services	200,204.27	826,635.61	1,026,839.88	205,645.83	848,948.18	1,054,594.01
2440 Nursing Services	1,126.70	4,652.11	5,778.81			
2700 Student Transportation Services	1,506,656.94	6,220,927.65	7,727,584.59	1,785,969.87	7,372,850.00	9,158,819.87
Total	\$2,853,652.91	\$11,782,621.42	\$14,636,274.33	\$3,116,880.66	\$12,867,122.81	\$15,984,003.47

Printed 2/9/2018 1:26:37 PM

Page - 1 of 3

(PRINCIPAL AMOUNTS ONLY)

ALL GOVERNMENTAL FUND TYPES	General Short-Term Obligation Borrowing Bonds/Notes	Authority Building	Other Long-Term Debt	Other Post- Employment Benefits (OPEB)	Compensated Absences	Net Pension Liability	Total
Debt at Beginning of Fiscal Year	182,763,133.00)		5,199,036.00	2,026,490.14	143,960,000.00	333,948,659.14
2. Additional Debt Incurred During Year				100,654.00			100,654.00
3. Retirements and Repayments	6,960,000.00)			420,026.14		7,380,026.14
4. Debt at End of Fiscal Year	175,803,133.00)		5,299,690.00	1,606,464.00	143,960,000.00	326,669,287.00
5. Accreted Interest at End Of Fiscal Year							
6. Total Debt and Accreted Interest	175,803,133.00			5,299,690.00	1,606,464.00	143,960,000.00	326,669,287.00
7. Current Portion P&I - Due within 1 year	15,153,960.52	2					15,153,960.52
8. Interest Paid during current fiscal year	8,189,622.26	;					8,189,622.26

(PRINCIPAL AMOUNTS ONLY)

ALL PROPRIETARY FUND TYPES

- 1. Debt at Beginning of Fiscal Year
- 2. Additional Debt Incurred During Year
- 3. Retirements and Repayments
- 4. Debt at End of Fiscal Year
- 5. Accreted Interest at End Of Fiscal Year
- 6. Total Debt and Accreted Interest
- 7. Current Portion P&I Due within 1 year
- 8. Interest Paid during current fiscal year

Printed 2/9/2018 1:26:37 PM Page - 2 of 3

Total Principal and Interest Payments Made by Your School - All Funds

Function	Fund		Principal (910)	Principal (920)	Interest (830)	Total (Principal +Interest)	Misc Other Uses (990)
5110	10	General Fund	6,960,000.00		8,189,622.26	15,149,622.26	
5110	20	Special Revenue Funds					
5110	30	Capital Projects Funds					
5110	40	Debt Service Fund					
5110	90	Permanent Fund					
5120	10	General Fund					
5120	20	Special Revenue Funds					
5120	30	Capital Projects Funds					
5120	40	Debt Service Fund					
	Total Debt F	Payments - Governmental Funds	\$6,960,000.00		\$8,189,622.26	\$15,149,622.26	
Function	Fund		Principal (910)	Principal (920)	Interest (830)	Total (Principal +Interest)	
5110	50	Enterprise Fund					
5110	60	Internal Service Fund					
5120	50	Enterprise Fund					
5120	60	Internal Service Fund					
	Total De	bt Payments - Proprietary Funds					

Printed 2/9/2018 1:26:37 PM

Page - 3 of 3

Bond Details			Principal Amou	ints Only		Current Portion	
Governmental Funds Debt Category	Debt Issue Date (MM/YYYY)	Debt at Beginning of Fiscal Year	Additions	Reductions / Repayments	Debt at End of Fiscal Year	Due Within One Year (Principal and	Interest Paid During Fiscal Year
General Obligation Bonds/Notes – CIB	04/2014	8,750,000.00		5,000.00	8,745,000.00	346,300.00	341,375.00
General Obligation Bonds/Notes – CIB	04/2014	5,085,000.00		1,670,000.00	3,415,000.00	1,743,644.25	78,591.55
General Obligation Bonds/Notes – CIB	08/2013	19,563,133.00			19,563,133.00	1,120,000.00	870,000.00
General Obligation Bonds/Notes – CIB	07/2010	53,405,000.00		5,000.00	53,400,000.00	2,415,981.26	2,406,211.90
General Obligation Bonds/Notes – CIB	08/2009	10,465,000.00		5,270,000.00	5,195,000.00	5,285,912.50	260,874.07
General Obligation Bonds/Notes – CIB	08/2009	21,975,000.00		5,000.00	21,970,000.00	1,063,902.50	1,059,137.23
General Obligation Bonds/Notes – CIB	08/2007	63,520,000.00		5,000.00	63,515,000.00	3,178,220.01	3,173,432.51
Compensated Absences		2,026,490.14		420,026.14	1,606,464.00		
Other Post-Employment Benefits (OPEB)		5,199,036.00	100,654.00		5,299,690.00		
Net Pension Liability		143,960,000.00			143,960,000.00		
Totals for Debt Entered:		\$333,948,659.14	\$100,654.00	\$7,380,026.14	\$326,669,287.00	\$15,153,960.52	\$8,189,622.26

2,600,984.00

2,227,436.20

139,662.28

166,328.00

\$31,602,201.69

2,618.94

2,227,436.20

2,618.94

\$9,917,200.47

Career and Technology Centers

10 PA Chartered Schools for the Deaf and Blind11 Private Residential Rehabilitative Institutions

14 Other Tuition Not Included Elsewhere In This Section

Approved Private Schools

12 Juvenile Detention Centers

13 Special Program Jointures

Section 2 Total

Printed 2/9/2018 1:26:37 PM Page - 1 of 1

General Fund (10)

Section 1 Total

Section 1: Tuition/Purchased Services as Reported within Expenditure Detail Amount

Tuition Reported in General Fund Expenditures 1000-560 31,602,201.69

Purchased Services in General Fund Expenditures 1000-594 and 1000-597

Section	n 2: Tuition Paid to Institution Types During Fiscal Year	Tuition Paid For Nonspecial Education	Tuition Paid For Special Education	Total
1	1306 Institutions			
2	Institutionalized Children's Programs			
3	Juveniles Incarcerated in Adult Facilities			
4	Residential Treatment Facilities			
5	Other Local Education Agencies	87,352.64	84,298.09	171,650.73
6	Brick and Mortar Charter Schools	16,545,826.00	6,832,621.56	23,378,447.56
7	Cyber Charter Schools	2,144,848.30	770,225.68	2,915,073.98

\$31,602,201.69

2,600,984.00

139,662.28

166,328.00

\$21,685,001.22

\$1,510,955.00

\$2,999,802.00

631.00

\$631.00

Total Supplies

800 Other Objects

Total Other Objects

810 Dues and Fees

Total 3000 Operation of Non-Instructional Services

Page - 2 of 2

LEA: 124151902 Coatesville Area SD

Printed 2/9/2018 1:26:38 PM

Food Service / Cafeteria Operations Fund (51)				
3100 Food Services	<u>Elementary</u>	<u>Secondary</u>	<u>Federal</u>	<u>Total</u>
100 Personnel Services – Salaries 100 Personnel Services – Salaries				837,954.00
Total Personnel Services – Salaries				\$837,954.00
200 Personnel Services – Employee Benefits				
220 Social Security Contributions				63,115.00
230 PSERS Retirement Contributions				234,367.00
250 Unemployment Compensation				4,175.00
260 Workers' Compensation				8,372.00
270 Group Insurance – Self-Insurance				268,631.00
290 Other Current Employee Benefits				52,000.00
Total Personnel Services – Employee Benefits				\$630,660.00
300 Purchased Professional and Technical Services				
324 Professional Educational Services – Employee Training and Development Services				504.00
340 Technical Services 390 Other Purchased Professional and Technical Services				5,540.00 2,506.00
Total Purchased Professional and Technical Services				\$8,550.00
400 Purchased Property Services				. ====
410 Cleaning Services				1,705.00
430 Repairs and Maintenance Services 440 Rentals				1,692.00 6,168.00
Total Purchased Property Services				\$9,565.00
				φ 3 ,303.00
500 Other Purchased Services 530 Communications				161.00
540 Advertising				1,326.00
Total Other Purchased Services				,
				\$1,487.00
600 Supplies				
610 General Supplies				91,031.00
630 Food				1,419,924.00
Total Supplies				\$1,510,955.00
800 Other Objects 810 Dues and Fees				631.00
Total Other Objects				\$631.00
Total 3100 Food Services				\$2,999,802.00
Total 5100 1 000 Oct 1003				Ψ2,333,002.00

2015-2016 PDE-2057 Annual Financial Report - 06/30/2016 Fiscal Year End	2015-2016 PDE-2057	Annual Financial Re	port - 06/30/2016	Fiscal Year End
---	--------------------	----------------------------	-------------------	------------------------

Summary of Proprietary Fund Expenses and Other Financing Uses - (ICRS)

LEA: 124151902 Coatesville Area SD

Printed 2/9/2018 1:26:39 PM

Page - 1 of 1

	Food Service(51) Child Care Operations(52)	Other Enterprise(58)	Internal Service(60)	<u>Total</u>
3000 Operation of Non-Instructional Services				
3100 Food Services	2,999,802.00			2,999,802.00
Total Operation of Non-Instructional Services	\$2,999,802.00			\$2,999,802.00
TOTAL ACTUAL EXPENDITURES & OTHER FINANCING USES	\$2,999,802.00			\$2,999,802.00